AUTODOME 7000 IP

www.boschsecurity.com















- ▶ Day/night IP camera with 28x or 36x optical zoom (12x digital zoom), Wide Dynamic Range (WDR), and Sodium Vapor White Balance mode that restores objects to their original color
- ► New Intelligent Tracking and alarm rules engine with on-board Intelligent Video Analytics (IVA)
- Enhanced system flexibility with dual recording options (iSCSI, SD card)
- ► Fully configurable quad streaming with individually configurable SD streams, based on Bosch's new Common Product Platform (CPP4)
- ► Easy and intuitive installation with multiple preconfigured user modes that allow users to select the camera configuration that is ideal for their applications

The AUTODOME 7000 IP is an easy to install, highspeed PTZ dome camera, in a field-proven housing suitable for indoor or outdoor installation, that delivers unmatched picture quality and network performance day and night.

The camera provides complete network-based control of all dome functionality including pan/tilt/zoom operation, presets, tours and alarms as well as webbased configuration of all dome settings. It also provides direct network video streaming using H.264 compression / bandwidth throttling to efficiently manage bandwidth and storage requirements while delivering outstanding image quality.

Functions

High-performance PTZ day/night camera

The camera has a 1/4-in. CCD sensor, with 4CIF/D1 resolution and sensitivity to below 1.0 lux, and is available with a choice of 28x and the industry-leading 36x optical zoom lens. Both camera options have a full 12x digital zoom and provide D1 horizontal resolution

for outstanding clarity and image detail. The camera also incorporates Wide Dynamic Range (WDR) technology that allows for the capture of clear images from both bright and dark areas in the same frame. WDR ensures that bright areas are not saturated and that dark areas are not too dark.

Day/night capabilities and outstanding sensitivity make the camera an exceptional performer in all lighting conditions. In low light, the camera switches automatically from color to monochrome by removing the IR filter to boost the infrared illumination sensitivity, while maintaining superior image quality. For operation in the darkest conditions, the SensUp control feature automatically reduces the shutter speed to as little as one second. This increases sensitivity by more than 50 times.

Progressive scan

The camera is ideally suited for IP imaging applications. The progressive scan technology in the camera provides smooth and clear images when viewing images from the camera.

Sodium vapor lamp white balance

The camera is an exceptional performer when capturing video under a sodium vapor lamp (a street lamp or tunnel lamp, for example). Images under these conditions may have a yellowish tint, which may make identification difficult. In the Sodium Vapor White Balance mode, the camera automatically compensates for the light from a sodium vapor lamp to restore objects to their original color.

Virtual masking

The camera offers Virtual Masking, which gives users flexibility to mask parts of the scene which should not be considered for flow analysis to trigger Intelligent Tracking. This allows users to mask background motion in the scene such as moving trees, pulsating lights, busy roads, etc.

Intelligent Tracking

The camera utilizes the built-in Intelligent Video Analytics (IVA) to follow an individual or an object continuously. Objects detected by IVA when the camera is in a stationary position activate the Intelligent Tracking feature, which controls the pan/tilt/zoom actions of the camera to keep the tracked object in the scene.

The new Intelligent Tracking is based on robust flow detection algorithms which can reliably track moving objects even under challenging scenes.

The tracking and detection reliability can be enhanced further with virtual masking for scenes with a lot of background motion such as trees or other objects creating constant motion in the scene.

The camera supports three modes for Intelligent Tracking:

Auto mode: When configured in this mode, the camera actively analyzes the video to detect any moving object. If it detects movement, it begins to track the object. This mode is most useful for scenarios where normally no motion is expected.

One Click mode: In this mode, users can click an object moving in the live video image to enable the camera to track the movement of the selected object. This mode is most useful for scenarios where normal scene activity is expected.

IVA-triggered mode: In this mode, the camera continuously analyzes the scene for IVA alarms or IVA rule violations. If an IVA rule is violated, it triggers the advanced tracking feature of the camera to start following the object / person that triggered the alarm. This unique combination of robust IVA and Intelligent Tracking allows the camera to track moving objects of interest without getting distracted by other moving objects in the scene.

Intelligence

With built-in video content analysis, the AUTODOME reinforces the Intelligence-at-the-Edge concept where edge devices become increasingly intelligent.

The AUTODOME comes with Bosch's Intelligent Video Analysis (IVA) built-in. IVA is state-of-the-art intelligent video analysis that reliably detects, and analyzes moving objects while suppressing unwanted alarms from spurious sources in the image.

The IVA functionality built into the AUTODOME is able to detect idle and removed objects as well as loitering, multiple line crossing, and trajectories. IVA also supports BEV (Bird's Eye View) People counting. Assisted Self Calibration and configurable detection filters improve reliability and reduce operator work load.

AUTODOME 7000 PTZ drive and mechanism

The AUTODOME 7000 supports 256 pre-positions and two styles of Guard Tours: Preset and Record/ Playback. Users can configure the preset standard tour with as many as 256 sequential pre-positions, with a configurable dwell time between pre-positions. The AUTODOME Series also provides support for two recorded tours, which are recorded macros of an operator's movements, including pan, tilt, and zoom activities, and can be played back with the click of a button.

Pan and tilt preset repeatability are accurate to within ±0.1 degrees to ensure that the correct scene is captured every time. The camera delivers variable pan/tilt speeds from a crawl speed of only 0.1 degrees per second to a full 400 degrees per second. The camera is capable of pan speeds of 400 degrees per second and tilt speeds of 300 degrees per second between prepositions. The camera provides a tilt angle 18 degrees above the horizon, and a pan range of up to 360 degrees continuous rotation.

The AutoScaling (proportional zoom) and AutoPivot (automatically rotates and flips the camera) features ensure optimal control.

Five (5) pre-programmed user modes

Five pre-programmed but configurable user modes, optimized with the best settings for a variety of typical applications, make camera programming on-site easy and user-friendly. Users select from the menu the mode that best defines the environment in which the camera is installed:

- Outdoor general day-to-night changes with sun highlights and street lighting
- Indoor general day-to-night changes without sun highlights and street lighting
- Low light –optimized for sufficient details at low light
- Motion monitoring traffic or fast moving objects; motion artifacts are minimized
- Vibrant enhanced contrast color reproduction and sharpness

Users have the ability to customize these modes, if necessary, for the specific requirements of the site.

Superior privacy masking

The camera provides 24 individual, easy to configure privacy masks, with up to 8 displayed in the same scene. As the camera is zoomed, each mask changes size smoothly and quickly, ensuring that the covered object cannot be seen in most cases.

Comprehensive streaming capabilities on Bosch's Common Product Platform (CPP4)

The camera has an advanced, efficient H.264 encoder (CPP4) embedded for DVD-quality streaming video and very efficient streaming and network capabilities. The new platform supports simultaneous streaming of individually configurable SD streams (H.264 and M-JPEG), and allows a choice of SD resolution.

Recording and storage management

A memory card (SD (Secure Digital), SDHC (Secure Digital High Capacity), or SDXC (Secure Digital eXtended Capacity)) can be used for local alarm recording or for scheduled local recording to improve the overall recording reliability. Recording management can be controlled by the Bosch Video Recording Manager (VRM), or the camera can use iSCSI targets directly without any recording software.

Advanced networking capabilities

The AUTODOME offers advanced capabilities so you can configure the camera to take advantage of the latest networking technology.

The AUTODOME offers Quality of Service (QoS) configuration options to ensure fast network response to PTZ data and images. Quality of Service (QoS) is the set of techniques to manage network resources. QoS manages the delay, delay variation (jitter), bandwidth, and packet loss parameters to guarantee the ability of a network to deliver predictable results. QoS identifies the type of data in a data packet and divides the packets into traffic classes that can be prioritized for forwarding.

The AUTODOME also supports the IPv6 internet-layer protocol for packet-switched internetworking across multiple IP networks. IPv6 uses 128-bit addresses (IPv4 uses 32-bit addressing), which allows for many more devices and users on the internet as well as extra flexibility in allocating addresses and efficiency for routing traffic.

Ease of installation and servicing

The camera has been designed for quick and easy installation; a key feature from Bosch CCTV products. All housings feature recessed screws and latches for increased tamper resistance.

AUTODOME in-ceiling housings provide IP54 protection. With an optional, impact-resistant, rugged polycarbonate bubble (sold separately), they are rated IK 8 (IEC 62262) to protect the camera from vandalism. The rugged bubble can withstand impacts equivalent to a 4.5 kg (10 lb) weight dropped from a height of 3 m (10 ft).

Indoor/outdoor pendant housings are rated to provide IP66 protection and offer an operating temperature range down to -40 °C (-40 °F). The indoor/outdoor pendant comes fully assembled with a sunshield and ready for wall or pipe applications with the proper mounting hardware (sold separately). In addition, the camera models with pendant housing come equipped with a low-impact, high-resolution acrylic bubble for enhanced image clarity. You can easily convert the outdoor pendant for indoor applications by removing the sunshield.

Bosch offers a full complement of hardware and accessories (sold separately) for wall, corner, mast, roof, pipe mount, and in-ceiling applications, which allow the camera to be adapted easily to individual site requirements.

Video management system support

The camera ships with Bosch Video Client (BVC), an easy-to-use software from Bosch that is suitable for midsize installations. For large enterprise systems, AUTODOME cameras can be used with Bosch Video Management System (BVMS), which allows enhanced video management and viewing capabilities. In addition, the camera is supported/integrated into all of the leading third party video management systems.

ONVIF conformant

The AUTODOME Series conforms to the ONVIF Profile S specification allowing easy integration with the conformant devices and VMS.

For more information about ONVIF, visit www.onvif.org.

The camera conforms to the ONVIF (Open Network Video Interface Forum) specification which guarantees interoperability between network video products regardless of manufacturer. ONVIF conformant devices are able to exchange live video, audio, metadata and control information. They are automatically discovered and connected to network applications such as video management systems.

Fiber Optic Kit

Bosch offers the optional VG4-SFPSCKT, a unique media converter module for use with AUTODOME cameras. This media converter module is designed to accept a wide-range of 10/100 Mbps SFP modules for use with Multimode or Singlemode optical fiber with LC or SC connectors.

The media converter module along with the SFP module is user-installed directly into the camera's power supply box to provide an integrated fiber optic solution.

Unsurpassed reliability

As with all Bosch products, the AUTODOME Series has been subjected to the industry's most comprehensive and demanding battery of endurance tests such as HALT (highly accelerated life testing) to make sure it will hold up through years of use. And of course, it comes with Bosch's industry-leading 3-year warranty.

Access security

Access security

Various security levels are available for accessing the network, the camera, and the data channels. As well as password protection with three levels, 802.1x authentication using a RADIUS (Remote Authentication Dial In User Service) server is supported. To secure Web browser access, use HTTPS with a SSL certificate stored in the camera. For total data protection, the video and audio communication channels can be independently AES encrypted with 128-bit keys by installing the optional encryption site license.

Easy upgrade

Remotely upgrade the camera whenever new firmware becomes available. This ensures up-to-date products, thus protecting investment with little effort.

Certifications and approvals

Electromagnetic Compatibility (EMC)	Complies with FCC Part 15, ICES-003, and CE regulations, including EN50130-4, EN55022 Class A, EN61000-3-3, EN61000-6-1, and EN61000-6-2
Product Safety	Complies with CE regulations, UL, CSA, EN, and IEC Standards EN60950-1
Environmental	In-ceiling: IP54, Plenum rated (with acrylic bubble) Also: IK8 rating when using optional Polycarbonate bubble, sold separately Indoor/Outdoor Pendant: IP66, NEMA 4X
ONVIF conformance	EN 50132-5-2



Notice

Conformity to EN 50130-4 One of the following power supply units is required to conform to the EN 50130-4 standard: VG4-A-PSU0, VG4-A-PSU1, VG4-A-PSU2, VG4-A-PA0, VG4-A-PA1, or VG4-A-PA2.

Parts included

In-ceiling

Quantity	Item
1	AUTODOME 7000 In-Ceiling camera with acrylic bubble and white trim ring
1	Interface box
1	Optional black trim ring
1	Ceiling gasket (for IP54 conformance)
	Product DVD (which includes complete Operation Manual)
	Packet of printed Safety literature

Outdoor Pendant

Quantity	Item
1	AUTODOME 7000 Pendant camera with clear acrylic bubble and sunshield
1	Product DVD (which includes complete Operation Manual)
1	Packet of printed Safety literature

Notes:

- The pendant can be converted to an indoor pendant by removing the sunshield.
- Mounting hardware and accessories are available separately.

Technical specifications

Camera 36x Day/Night

	y/itigiit				
Imager	1/4 inty scan)	1/4 intype Exview HAD CCD (progressive scan)			
Effective Picture Elements		ox. 440,000; prox. 380,000			
Lens	36x Zoom	(3.4–122.4)	mm) F1.6 to	F4.5	
Focus	Automatio	with manual o	override		
Iris	Automatio	with manual o	override		
Zoom Movement Spe	ed		NTSC	PAL	
Optical WIDE , Focus Tracking		E –	4.0 sec.	4.0 sec.	
Optical WIDE , Focus Tracking	/ Optical TEL g OFF	E –	2.7 sec.	2.7 sec.	
Optical WIDE,	/ Digital TELE	<u> </u>	6.0 sec.	6.2 sec.	
• Digital WIDE /	Digital TELE		2.1 sec.	2.3 sec.	
Optical Zoom Field of (FOV)	ptical Zoom Field of View OV)		1.7° to 57.8°		
Minimum Working Distance		320 mm (wi	de) to 1500	mm (tele)	
Gain Control		Auto/Manual/Max. (-3 dB to 28 dB, 2 dB steps)			
Synchronization		Line-Lock (–120° to 120° vertical phase adjust) or internal crystal			
Aperture Correction		Horizontal and vertical			
Digital Zoom		12x			
Sensitivity (typical) ¹		30 IRE	50	IRE	
Day Mode					
SensUp Off (NTSC: 1/60s PAL: 1/50s)		0.66 lux (0.061 fc)		1 lux 13 fc)	
SensUp On (NTSC: 1/4s, 15X; PAL 1/3s, 16.7X)		0.04 lux (0.0037 fc)		1 lux 0092 fc)	
Night Mode					

SensUp Off	0.104 lux (0.0097 fc)	0.209 lux (0.0194 fc)
SensUp On (NTSC: 1/4s, 15X; PAL 1/3s, 16.7X)	0.0052 lux (0.0005 fc)	0.0103 lux (0.001 fc)
Electronic Shutter Speed	NTSC: 1/4 to 1/10,000 sec., 20 steps PAL: 1/3 to 1/10,000 sec., 20 steps	
Wide Dynamic Range (WDR)	92 dB (50 dB with V	VDR Off)
Signal-to-Noise Ratio (SNR)	>50 dB (Weighting ON)	
White Balance	2000 K to 10,000 k	(

^{1.} Unless otherwise stated, test conditions are: F1.6; shutter = NTSC 1/60s, PAL 1/50s; max AGC; no bubble. Clear $bubble\ adds\ 0.09\ f\ -stop\ loss\ (90\%\ light\ transmission).\ Tinted\ bubble\ adds\ 0.47\ f\ -stop\ loss\ (60\%\ light\ transmission).$

Camera 28x Day/Night				
lmager	1/4 intype Exview HAD CCD (progressive scan)		progressive	
Effective Picture Elements			rox. 440,000; 752(H) x 582(V) prox. 380,000; 768 (H) x 494 (V)	
Lens	28x Zoo	m (3.5-	-98.0 mm) F1.	35 to F3.7
Focus	Automa	tic with	manual overrid	e
Iris	Automa	tic with	manual overrid	е
Zoom Movement Speed			NTSC	PAL
Optical WIDE / C Focus Tracking C		_E -	2.5 sec.	2.5 sec
Optical WIDE / C Focus Tracking C		E-	1.7 sec.	1.7 sec.
Optical WIDE / Digital TELE – Focus Tracking ON		E-	4.5 sec.	4.9 sec.
	Optical WIDE / Digital TELE – Focus Tracking OFF		1.7 sec.	1.7 sec.
Digital WIDE / Digital TELE			2.0 sec.	2.5 sec.
Optical Zoom Field of Vi (FOV)			.1° to 55.8°	
Minimum Working Distance 3		300 mm (wide) to 1500 mm (tele)		
		Auto/Manual/Max. (-3 dB to 28 dB, 2 dB steps)		
		Line-Lock (-120° to +120° vertical phase adjust) or internal crystal		
Aperture Correction F		Horizontal and vertical		
Digital Zoom 1		12x		
Sensitivity (typical) ²		30 IR	E	50 IRE
Day Mode				
SensUp Off		0.33	lux 31 fc)	0.66 lux (0.061 fc)

	SensUp On (NTSC: 1/4s, 15X; PAL 1/3s, 16.7X)	0.02 lux (0.002 fc)	0.04 lux (0.004 fc)
	Night Mode		
	SensUp Off	0.066 lux (0.006 fc)	0.166 lux (0.015 fc)
	SensUp On (NTSC: 1/4s, 15X; PAL 1/3s, 16.7X)	0.0026 lux (0.0002 fc)	0.0082 lux (0.0008 fc)
Electronic Shutter Speed		NTSC: 1/4 to 1/10,0 steps PAL: 1/3 to 1/10,00 steps	ŕ
Wide Dynamic Range (WDR)		92 dB (50 dB with WDR Off)	
Signal-to-Noise Ratio (SNR)		>50 dB (Weighting C	N)
White Balance 2000 K to 10,000 K			

^{2.} Unless otherwise stated, test conditions are: F1.6; shutter = NTSC 1/60s, PAL 1/50s; max AGC; no bubble. Clear $bubble\ adds\ 0.09\ f\hbox{-stop loss}\ (90\%\ light\ transmission).\ Tinted\ bubble\ adds\ 0.47\ f\hbox{-stop loss}\ (60\%\ light\ transmission).$

Mechanical

	In-Ceiling	Pendant
Pan Range	360° cont.	360° cont.
Tilt Angle	1° above horizon	18° above horizon
Pre-position Speed	Pan: 400°/s Tilt: 300°/s	Pan: 400°/s Tilt: 300°/s

Pan/Tilt Modes

Turbo Mode (Manual Control)	Pan: 0.1°/s – 400°/s Tilt: 0.1°/s – 300°/s	
Normal Mode	0.1°/s-120°/s	0.1°/s-120°/s
Preset Accuracy	± 0.1° typ.	± 0.1° typ.

Electrical

	In-Ceiling	Pendant
Input Voltage	21-30 VAC , 50/60 Hz High PoE or PoE+ (IEEE 802.3at, class 4 standard)	21-30 VAC, 50/60 Hz or High PoE
Power Consumption, typical	24 W / 44 VA	60 W / 69 VA (heaters on) or 24 W / 44 VA ³ (heaters off)

Surge Suppression

Protection on Alarm Inputs	Peak current 17 A, peak power 300 W (8/20 µs)
Protection on Alarm Outputs	Peak current 2 A, peak power 300 W (8/20 µs)
Protection on Relay Output	Peak current 7.3 A, peak power 600 W (10/1000 μs)
Protection on Power Input (Dome)	Peak current 7.3 A, peak power 600 W (10/1000 μs)
Protection on Power Output (Arm Power Supply)	Peak current 21.4 A, peak power 1500 W (10/1000 μs)
10/100 Ethernet Data Lines	Peak current 14 A, peak power 200 W (8/20 µs)

Software Control

Camera Setup/ Control	Via web browser (such as Internet Explorer version 7.0 or later), Bosch Configuration Manager, Bosch Video Management System (BVMS), or Bosch Video Client (BVC)
Software Update	Network firmware upload

Network

Video	H.264 (ISO/IEC 14496-10), M-JPEG
compression	

Encoding / Streaming

	H.	264	MJ	PEG	
		Scenar	io		
	Stream 1	Stream 2	Stream 3	Stream 4	
1	4CIF@30ips	4CIF@30ips	I-frame only from Stream 1	4CIF@30ips	
2	4CIF@30ips	Copy of Stream 1	I-frame only from Stream 1	4CIF@30ips	
3	Downscaled stream	Downscaled stream	I-frame only from Stream 1	Downscaled stream from Stream 1	
GC	OP Structure	IP, IBP, IBBP			
Da	ıta Rate	9.6 kbps to 10 Mbps (per stream)			
Overall IP Delay		240 ms			
Resolution (Horizontal x Vertical, PAL/NTSC)					
• 4CIF/D1		704 x 576/480 (25/30 ips, or 50/60 fields/s for interlaced fields)			
• CIF		•	352 x 288/240 (25/30 ips, or 50/60 fields/s for interlaced fields)		
Ethernet		10-Base T/100 duplex, RJ45	10-Base T/100 Base-TX, auto-sensing, half/full duplex, RJ45		

IPv4, IPv6, UDP, TCP, HTTP, HTTPS, RTP/RTCP, IGMP V2/V3, ICMP, ICMPv6, RTSP, FTP, Telnet, ARP, DHCP, SNTP, SNMP (V1, MIB II), 802.1x, DNS, DNSv6, DDNS (DynDNS.org, selfHOST.de, no-ip.com), SMTP, iSCSI, UPnP (SSDP), DiffServ (QoS), LLDP, SOAP, Dropbox, CHAP, digest authentication
IPv6, QoS
G.711, 8 kHz sampling rate L16, 16 kHz sampling rate AAC, 16 kHz sampling rate
>50 dB
Bidirectional (full duplex)

Local Storage

Memory Card Slot	User-supplied SD/SDHC/SDXC memory card (maximum 2TB – SDXC)
Recording	Continuous recording of video and audio

Fiber Optic Kit

VG4	-SFI	PS(CKT

Description	Fiber Optic Ethernet Media Converter kit ⁵ . Requires a small form-factor pluggable (SFP) module (sold separately).
Data Interface	Ethernet
Data Rate	10/100 Mbps IEEE 802.3 Compliant Full Duplex or Half Duplex Electrical Port Full Duplex Optical Port
Compatible Receiver	CNFE2MC
Installation	Installed inside a VG4-A-PA0, VG4-A-PA1, VG4-A-PA2, VG4-A-PSU1, or a VG4-A-PSU2 power supply box with supplied mounting hardware

 $5. \, \text{Kit available separately and must be installed inside the AUTODOME power supply box}.$

SFP Modules

Description	Interchangeable modules available for use with MMF or SMF optical fiber.
Data Interface	Ethernet
Data Rate	10/100 Mbps IEEE 802.3 Compliant
Mechanical	

Dimensions (LxWxH)

 SFP-2 and SFP-3 	55.5 x 13.5 x 8.5 mm (2.2 x 0.5 x 0.3 in.)
• SFP-25, SFP-26	63.8 x 13.5 x 8.5 mm (2.5 x 0.5 x 0.3 in.)

Weight (all modules)			0.23 kg (.05 lb)		
	Туре	Connector		Wavelength (transmit / receive)	Max. Distance
SFP-2	MMF	Duplex	LC	1310 nm / 1310 nm	2 km (1.2 miles)
SFP-3	SMF	Duplex	LC	1310 nm / 1310 nm	20 km (12.4 miles)
SFP-25	MMF	Single SC		1310 nm / 1550 nm	2 km (1.2 miles)
SFP-26	MMF	Single SC		1550 nm / 1310 nm	2 km (1.2 miles)
Fiber Comp	atibility				
Compatibility, MMF subtract 4 c		ct 4 dB value.	MMF. For 50/125 from the specifie Must meet or exc T G.651.	d optical	
Optical Fiber Compatibility, SMF				m SMF. Must mee d ITU-T G.652.	t or exceed
Optical Dis Specification		Specified transmission distances are limited to the optical loss of the fiber and any additional loss introduced by connectors, splices, and patch panels. The modules are designed to operate over the entire optical loss budget range, so they do not require a minimum loss in order to operate.			
Miscellaneous					

Miscellaneous

Sectors/Titling	16 independent sectors with a 20-character title/sector
Masking	24 individually configurable privacy masks
Pre-positions	256, each with a 20-character title
Guard Tours	Two (2) types of tours: Recorded tours – two (2) Preset tour – one (1), consisting of up to 256 scenes, consecutively
Supported Languages	English, Chinese, Dutch, French, German, Italian, Japanese, Polish, Portuguese, and Spanish

User Connections

OSCI COMMECTIONS	
Power, Camera	RJ-45 10/100 Base-TX Ethernet (High Power-over-Ethernet (High PoE)) or PoE+ (IEEE 802.3at, class 4 standard) 21-30 VAC, 50/60 Hz
Power, Heater	RJ-45 10/100 Base-TX Ethernet (High Power-over-Ethernet (High PoE)) 21-30 VAC, 50/60 Hz
Video and Control	RJ-45 10/100 Base-TX Ethernet
Alarm Inputs (7)	2 supervised; 5 non-supervised Programmable for "normally open" or "normally closed"

Alarm Outputs (4)	1 dry contact relay; 3 open collector/ transistor outputs 32 VDC @ 150 ma max.
Audio	1 x mono line in, 1 x mono line out
Signal line in	12 kOhm typical, 1 Vrms max
Signal line out	1 Vrms at 1.5 kOhm, typical

Environmental

	In-Ceiling	Pendant	
Ingress	IP54, Plenum rated	IP66 ⁷	
Protection Rating/ Standard	NEMA 4X for: Access to Hazardous parts Ingress of solid foreign objects (falling dirt, circulating dust, settling dust) Ingress of water (dripping and light splashing, hosedown and splashing) Corrosive agents		
Operating Temp.	-10°C to 40°C (14°F to 104°F)	-40°C to 55°C (-40°F to 131°F) or -10°C to 55°C (14°F to 131°F) ⁶	
Storage Temp.	-40°C to 60°C (-40°F to 140°F)	-40°C to 60°C (-40°F to 140°F)	
Humidity	0% to 90% relative, non- condensing	0% to 100% relative, condensing	

 $^{6. \, \}text{Without heater connected in power supply box for indoor applications.}$

Construction

Dimensions	See dimensional drawings			
Weight				
 In-ceiling 	2.58 kg (5.69 lb)			
Indoor/Outdoor Pendant	3.06 kg (6.75 lb)			
Bubble Size	153.1 mm diameter (6.03 in.)			
Construction Material				
 Housing 	In-ceiling: Magnesium Pendant: Cast aluminum			
• Bubble	In-ceiling: High-resolution acrylic, rugged polycarbonate, or HD high-resolution acrylic Pendant: High-resolution acrylic or rugged polycarbonate			
Standard Color	White (RAL 9003)			
Standard Finish	Powder coated, sand finish			

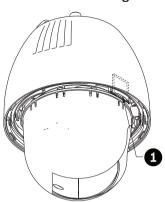
 $^{7. \, \}text{Meets requirements for NEMA 4X certification with use of a polycarbonate bubble}.$ Meets requirements for NEMA 4X, except impact test, with use of an acrylic bubble.

Mounts/Accessories

•			
Bubbles			
In-ceiling			
Clear high-resolution acrylic (Included with in-ceiling PAL camera models.)		VGA-BUBBLE-CCLA	
Tinted high-resolution acrylic (Included with in-ceiling NTSC camera models.)		VGA-BUBBLE-CTIA	
Clear rugged polycarbonate		VGA-BUBBLE-CCLR	
Tinted rugged polycarbonate		VGA-BUBBLE-CTIR	
Clear HD high-resolution acrylic		VGA-BUBHD-CCLA	
Tinted HD high-resolution acrylic		VGA-BUBHD-CTIA	
Pendant			
Clear high-resolution acrylic (Included with pendant camera models.)		VGA-BUBBLE-PCLA	
Tinted high-resolution acrylic		VGA-BUBBLE-PTIA	
Clear rugged polycarbonate		VGA-BUBBLE-PCLR	
Tinted rugged polycarbonate		VGA-BUBBLE-PTIR	
Pendant Arm Mounts			
Wall Arm (No Transformer)		G4-A-PA0	
Wall Arm (120/230 VAC Transformer)		VG4-A-PA1 / VG4-A-PA2	
Pendant Arm with Wiring	٧	GA-PEND-ARM	
Mounting plate for VGA-PEND-ARM		GA-PEND-WPLATE	
Trim skirt for VG4 Series Power Supplies		G4-A-TSKIRT	
Optional Mounting Plates for Arm Mounts			
Corner Mounting Plate		G4-A-9542	
Mast (Pole) Mounting Plate		G4-A-9541	
Pendant Pipe Mounts			
Pipe Mount Cap		G4-A-9543	
Pendant Roof Mounts			
Roof (Parapet) Mount (VG4-A-9543 Pipe Mount Cap required. Available separately.)		GA-ROOF-MOUNT	
Optional Mounting Plates for Roof Mounts			
Flat Roof Adapter for Parapet Mount		TC 9230/01	
In-ceiling Support Kits			
Bracket for suspended or drop ceilings		VGA-IC-SP	
Power Supplies			
High PoE Midspan 60W, single port, AC in		PD-6001A	
Outdoor Power Supply Box, no transformer		VG4-A-PSU0	

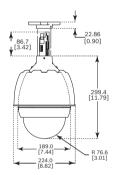
Outdoor Power Supply Box (120/230 VAC Transformer)	VG4-A-PSU1 / VG4-A-PSU2	
Fiber Optic Kit	VG4-SFPSCKT	

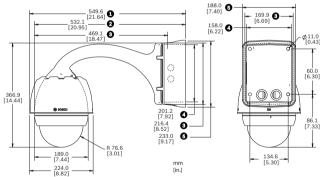
Dimensional Drawings



AUTODOME 7000 - Slot for SD card

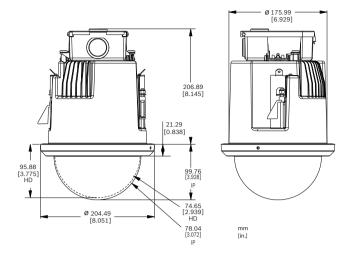
1 Slot for SD card



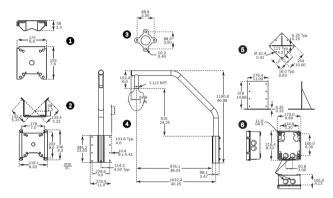


AUTODOME 7000 Dimensions - Pendant, Pipe

- 1 Power supply box and sunshield
- 4 Power supply box
- 2 Sunshield removed
- 5 Trim skirt
- 3 Mounting plate



AUTODOME 7000 Dimensions - In-ceiling



AUTODOME Dimensions - Mounts

1 Mast Mount 4 Roof Mount

2 Corner Mount 5 Roof Mount Adapter

3 Pipe Mount 6 Power Supply for Pipe and Roof Mounts

Ordering information

AUTODOME 7000 IP 28x In-ceiling PAL with Clear Bubble

Order number VG5-7028-C1PC4

AUTODOME 7000 IP 28x In-ceiling NTSC with Tinted Bubble

Order number VG5-7028-C2PT4

AUTODOME 7000 IP 28x Indoor/Outdoor Pendant PAL with Clear Bubble

Order number VG5-7028-E1PC4

AUTODOME 7000 IP 28x Indoor/Outdoor Pendant NTSC with Clear Bubble

Order number VG5-7028-E2PC4

AUTODOME 7000 IP 36x Indoor/Outdoor Pendant PAL with Clear Bubble

Order number VG5-7036-E1PC4

AUTODOME 7000 IP 36x Indoor/Outdoor Pendant NTSC with Clear Bubble

Order number VG5-7036-E2PC4

Accessories

VG4-A-PSU0 24 VAC Power Supply Unit

24 VAC, 100 W, white, for an AutoDome Series camera Order number **VG4-A-PSU0**

VG4-A-PSU1 120 VAC Power Supply Unit

120 VAC, 100 W, white, for an AutoDome Series camera

Order number VG4-A-PSU1

VG4-A-PSU2 230 VAC Power Supply Unit

230 VAC, 100 W, white, for an AutoDome Series

Order number VG4-A-PSU2

VG4-A-PA0 Pendant Arm Mount

Pendant arm mount with power supply box for a AutoDome Series cameras, no transformer, white Order number **VG4-A-PA0**

VG4-A-PA1 Pendant Arm Mount with 120 VAC Transformer

Pendant arm mount with power supply box for AutoDome Series cameras with a 120 VAC transformer, white

Order number VG4-A-PA1

VG4-A-PA2 Pendant Arm Mount with 230 VAC Transformer

Pendant arm mount with power supply box for AutoDome Series cameras with a 230 VAC transformer, white

Order number VG4-A-PA2

VGA-PEND-ARM Pendant Arm with Wiring

Compatible with an AutoDome Series pendant housing Order number **VGA-PEND-ARM**

VGA-PEND-WPLATE Mounting Plate

Mounting plate for VGA-PEND-ARM, compatible with an AutoDome Series camera

Order number VGA-PEND-WPLATE

VGA-ROOF-MOUNT Roof Mount

Roof parapet mount, white

(VG4-A-9543 Pipe Mount Cap required. Available separately.)

Order number VGA-ROOF-MOUNT

LTC 9230/01 Flat Roof Mount Adapter

For mounting a unit in an upright position on a flat surface for roof parapet mount VGA-ROOF-MOUNT Order number LTC 9230/01

VG4-A-9541 Pole Mount Adapter

Pole mount adapter for a for an AutoDome Series pendant arm or a VEI-30 or NEI-30 Dinion Infrared Imager, designed for poles with a diameter of 100-380 mm (4-15 in.), white Order number VG4-A-9541

VG4-A-9542 Corner Mount Adapter

Corner mount adapter for an AutoDome Series pendant arm or a VEI-30 or NEI-30 Dinion Infrared Imager

Order number VG4-A-9542

VG4-A-9543 Pipe Mount

Pipe mount, white, for an AutoDome Series pendant housing

Order number VG4-A-9543

VGA-IC-SP In-ceiling Support Kit for Various Bosch Dome Cameras

Suspended ceiling support kit for various families of Bosch dome cameras
Order number VGA-IC-SP

VGA-SBOX-COVER Cover for AutoDome Power Supply Boxes

Order number VGA-SBOX-COVER

VG4-A-TSKIRT Trim Skirt for AutoDome Power Supply Boxes

Trim skirt for the following AutoDome Series power supply boxes:

VG4-A-PSU0, VG4-A-PSU1, and VG4-A-PSU2 Order number **VG4-A-TSKIRT**

VGA-BUBBLE-CCLR Clear Rugged Bubble for an In-ceiling Housing

Impact resistant polycarbonate bubble Order number VGA-BUBBLE-CCLR

VGA-BUBBLE-CTIR Tinted Rugged Bubble for an In-ceiling Housing

Impact resistant polycarbonate bubble Order number VGA-BUBBLE-CTIR

VGA-BUBBLE-CCLA Clear High-resolution Bubble for an In-ceiling Housing

Low-impact acrylic bubble Order number **VGA-BUBBLE-CCLA**

VGA-BUBBLE-CTIA Tinted High-resolution Bubble for an In-ceiling Housing

Low-impact acrylic bubble Order number VGA-BUBBLE-CTIA

VGA-BUBBLE-PCLR Clear Rugged Bubble for a Pendant Housing

Impact resistant polycarbonate bubble Order number VGA-BUBBLE-PCLR

VGA-BUBBLE-PTIR Tinted Rugged Bubble for a Pendant Housing

Impact resistant polycarbonate bubble Order number VGA-BUBBLE-PTIR

VGA-BUBBLE-PCLA Clear High-resolution Bubble for a Pendant Housing

Low-impact acrylic bubble Order number VGA-BUBBLE-PCLA

VGA-BUBBLE-PTIA Tinted High-resolution Bubble for a Pendant Housing

Low-impact acrylic bubble
Order number VGA-BUBBLE-PTIA

VGA-BUBHD-CCLA Clear HD High-Resolution Acrylic Bubble for In-Ceiling AUTODOME cameras

Order number VGA-BUBHD-CCLA

VGA-BUBHD-CTIA Tinted HD High-Resolution Acrylic Bubble for In-Ceiling AUTODOME cameras

Order number VGA-BUBHD-CTIA

NPD-6001A High PoE Midspan 60W, single port, AC in

High Power, 60 W Single Port PoE Midspan with AC in Order number NPD-6001A

VG4-SFPSCKT Fiber Optic Ethernet Media Converter Kit

Ethernet media converter video transmitter/data receiver fiber optic kit

Order number VG4-SFPSCKT

Represented by:

Americas:

Americas:
Bosch Security Systems, Inc.
130 Perinton Parkway
Fairport, New York, 14450, USA
Phone: +1 800 289 0096
Fax: +1 585 223 9180
security.sales@us.bosch.com
www.boschsecurity.us

Europe, Middle East, Africa:

Bosch Security Systems B.V. P.O. Box 80002 P.O. Box 80002 5617 BA Eindhoven, The Netherlands Phone: + 31 40 2577 284 Fax: +31 40 2577 330 emea.securitysystems@bosch.com www.boschsecurity.com

Asia-Pacific:

Asia-Pacific:
Robert Bosch (SEA) Pte Ltd, Security
Systems
11 Bishan Street 21
Singapore 573943
Phone: +65 6571 2808
Fax: +65 6571 2699
apr.securitysystems@bosch.com
www.boschsecurity.asia

China:

China:
Bosch (Shanghai) Security Systems Ltd.
201 Building, No. 333 Fuquan Road
North IBP
Changning District, Shanghai
200335 China
Phone +86 21 22181111
Fax: +86 21 22182398 www.boschsecurity.com.cn

America Latina:

America Latina:
Robert Bosch Ltda Security Systems Division
Via Anhanguera, Km 98
CEP 13065-900
Campinas, Sao Paulo, Brazil
Phone: +55 19 2103 2860
Fax: +55 19 2103 2862
al.securitysystems@bosch.com
www.boschsecurity.com