## Section 12

# Level, Flow & Ph

Level, Flow and Ph Controls & Indicators, Flow Switches, Sensors, Bin Aerators, PH Sensors, Bulk Solid Emission Monitors, Automated Two-Piece Stainless Ball Valves.

There are also Product type and Manufacturer indexes in the back of the catalog.

This catalog is just an overview designed to help you locate and narrow down solutions as quickly as possible.

For complete specs, part numbers and pricing, or if you can't find what you need, please call AA Electric inside sales at 1-800-237-8274 or visit ( AAElectricOnline.com or send us an e-mail from the "Contact us" section. You will automatically reach the nearest office. We will be glad to help!

Product Type	Manufacturer	Beginning Page
Conductivity Liquid Level Controls	ABB SSAC	12/2
Float Switches, Liquid Level Alarms & Monitors	Anchor Scientific / RotoFloat	12/3
Conductivity Liquid Level Controls	Curtis	12/6
Level Controls & Sensors: Electro-Optic, Float, Conductance, Conductivity, High Purity, Multi-point, Ultrasonic, Transmitters, Indicators & Receivers. Flow Switches & Sensors, Intrinsically Safe Relays & Controls	Gems	12/7
Flow & PH Sensors, Transmitters, Monitors, Controllers, & Totalizers	+GF+Signet	12/12
Bulk Solid Point & Continuous Level Monitors, Controls, Emission Monitors, Solids Flow Monitors, Bin Aeration Devices	Monitor	12/28
Sanitary and Non-Sanitary Flow Monitors & Switches, Capacitive and Ultrasonic Level Sensors (see Section 1), Probe Sensors Inline Flow Sensors, Solid-State Flow Monitor	Turck	12/30









#### Other Items you may need and related Section Number

Capacitive & Ultrasonic Sensors, Section 1 Motor/ Pump Controls & Protection, Section 2 Speed Controls, Softstarts and Motors, Section 3 Enclosures, Corrosion Protection & Wiring Aids, Section 6 Terminal & Power Distribution Blocks, Fuses & Holders, Section 7 Relays & Sockets, Section 8 Pushbuttons, Switches & Miniature Lamps, Section 9 Industrial PLCs, Computers, I/O, Networking, Interfaces, Section 10 Panel Meters, Process Temperature, Pressure & Signal Conditioning. Recorders, Test Equipment, Section 11 Cables, Cordsets, & Connectors, Section 13 Power Supplies, Transformers, UPSs, Section 15 Alarms, Audible & Visual, Section 16

#### AA Electric – Your single source for machine control and automation specialty products.



#### Important Safety Warning...Please Read!



Many products do NOT include the self-checking redundant circuitry necessary to allow their use in personnel safety applications, and should never be used as devices for personnel protection. Their use as safety devices may create an unsafe condition which could lead to serious bodily injury or death. A component failure or malfunction can result in either an energized or a deenergized output condition.

Only certain products (many are in Safety Section 14) that are so designated are designed to meet OSHA and ANSI machine safety standards for point-of-operation guarding devices. Sensors or controls that do not meet these standards must NOT be used as sensing devices for personnel protection. Please contact AA Electric for more information on point-ofoperation guarding devices.

## **Liquid Level Control**

#### **Liquid Level Control LLC5 Series Dual Probe**



 $\blacksquare$  Dual Probe Level Control for Conductive Liquids  $\blacksquare$  Onboard Knob or Fixed Sensing up to  $100 K_{\Omega}$ 

Operation

Drain

Fill

Drain

Also Available for 24 V AC, 230 V AC and with Fixed Sensitivity

Fill

- Fill or Drain Operation Available
- LED Indicator Reduces Adjustment Time
- 120 V AC Input Voltage

5 A SPDT Isolated Contacts **Input Voltage** 

120 V AC

120 V AC

230 VAC

230 VAC

The LLC5 provides dual level control in a and the LLCs provides dual level control in a convenient octal plug-in package. Models are available for fill or drain operation. Transformer isolated AC voltage on the probes prevents electrolytic plating. Less than 1 mA of current is used to sense the presence of conductive liquid between the probes and common. On adjustable units, the sensitivity adjustment eliminates false tripping caused by floating debris and foaming agents. agents.

**Drain (Pump Down Mode):** When the liquid level rises and touches the high level probe, the output relay energizes and remains energized until the liquid level falls below the low level probe. The output relay then de-energizes and remains denergized until the liquid again touches the high level probe. level probe.

Fill (Pump Up Mode): When the liquid level falls below the low level probe, the output relay energizes and remains energized until the liquid level rises and touches the high level probe. The output relay then de-energizes and remains de-energized until the liquid level again falls below the low level probe.

Part Number

LLC54AA

LLC54BA

56 AA

56 BA

Approvals:

Sensitivity

Adjustable

Adjustable

Adjustable

Adjustable





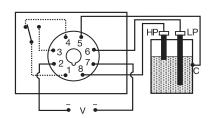
**Price Each** 

\$ 42.42

\$ 42.42

\$ 42.42

\$ 42.42



Relay contacts are isolated. Dashed lines are internal connections.

Connect common to conductive tank. Additional probe is necessary for non-conductive or insulated

HP = High Level Probe LP = Low Level Probe C = Probe Common V = Voltage

#### **Liquid Level Control Electrodes and Probes**

\$28.81 Each UL recognized



\$ Each \$ 44.00

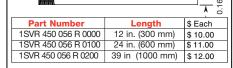
#### **Description**

Composed of an alumina insulator and metal parts made of number 300 series nonmagnetic stainless steel. These internally conductive glass-sealed electrodes are capable of up to 2500 PSI at 21°C and 371°C at 1 atmosphere.

#### Tochnical Data

i ecnnicai Data			ŢC
Control			-
Type		Resistance sensing for high & low level	15
		detection of conductive liquids	15
Sense Voltage		12 V AC at probe terminals	1-
Sense Resistance		Factory fixed or adjustable to 100KΩ	1
Sense Resistance Tolerance		Adjustable - guaranteed range	1
		Factory fixed +/-10%	•
Input			1
Voltage		120 V AC	1
Tolerance	120 & 230 V AC	-20% +10%	1
Frequency		50 60 Hz	1
Output			1
Туре		Electromechanical relay	1
Form		Isolated single pole double throw (SPDT) contacts	1
Rating		5 A resistive at 240 V AC; 1/10 hp at 240 V AC	1
Protection			]
Isolation Voltage		≥ 1500 V RMS between input, output, & probe	]
Mechanical			]
Mounting		Plug-in socket	ı
Termination		8-Pin plug-in	].
Environmental			In
Operating Temperature		-20°C +60°C	Г
			1
		1	1

#### Screw-in bar electrodes



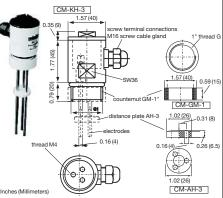
#### Overhead electrode + rubber grommet



Note: The terminal of the electrode should be sealed to prevent corrosion. Protects electrode cables from thunderstorms.

#### Compact Support

	Туре			Each
		Compact support for 3 bar electrodes	\$ .	44.00
			\$	5.00
1SVR 450 056 R 8000	CM-GM-1	Counternut for 1" thread	\$	7.00











Priced From \$47.00

# yoto-float Type S - Suspended

The ROTO-FLOAT is a direct acting float switch. Each ROTO-FLOAT contains a single pole mercury switch which actuates when the longitudinal axis of the float is horizontal, and deactuates when the liquid level falls 1" below the actuation elevation.

The float is a chemical resistant polypropylene casing with a firmly bonded electrical cable protruding. One end of the cable is permanently connected to the enclosed mercury switch and the entire assembly is encapsulated to form a completely watertight and impact resistant unit. Type S - Suspended has built-in weight.

ROTO-FLOATS can be mounted on a support pipe (type P) or suspended from above (type S). Advantages of the ROTO-FLOAT are low cost, simplicity and reliability.



Priced From \$47.00

#### U Listed

- Pilot Duty
- · Industrial Control Equipment

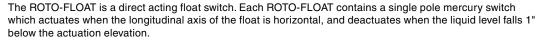
#### CABLE

P.V.C. type STO #18 conductors (41 strand) rated 600 volts

- Various lengths available
- See table of models
- Non-standard lengths also available on special order.

Switch Arrangement	Cable Length	Suspended Type S Model No.	Ship Wt.
Normally Open	20 30 40	\$20NO \$30NO \$40NO	4# 4 1/2# 5 1/4#
Normally Closed	20 30 40	S20NC S30NC S40NC	4# 4 1/2# 5 1/4#

#### YOTO-FLOAT TYPE P - PIPE MOUNTED



The float is a chemical resistant polypropylene casing with a firmly bonded electrical cable protruding. One end of the cable is permanently connected to the enclosed mercury switch and the entire assembly is encapsulated to form a completely water tight and impact resistant unit.

ROTO-FLOATS can be mounted on a support pipe (type P) or suspended from above (type S). Advantages of the ROTO-FLOAT are low cost, simplicity and reliability.



Priced From \$47.00

#### u Listed

- Pilot Duty
- Industrial Control Equipment

P.V.C. type STO #18 conductors (41 strand) rated 600 volts

- Various lengths available
- See table of models
- · Non-standard lengths also available on special order

MATERIALS OF CONSTRUCTION
Float housingPolypropylene
Cable clampPolypropylene
Cable jacketP.V.C.

Switch Arrangement	Cable Length	Suspended Type S Model No.	Ship Wt.
Normally Open	20 30 40	P20NO P30NO P40NO	2# 2 3/4# 3 1/2#
Normally Closed	20 30 40	P20NC P30NC P40NC	2# 2 3/4# 3 1/2#



#### YOTO-FLOAT TYPE SST - PIPE MOUNTED From \$137.50

#### **APPLICATIONS**

- **Sewage Lift Stations**
- **High Pressure Tanks**
- **Long Life Applications**
- Severe Environments

**ROTO-FLOAT SST** (Teflon® coated) Priced From \$137.50

#### **GENERAL DESCRIPTION**

The Roto-Float SST is a direct acting float switch. It has been designed and constructed for extremely long life in the most demanding applications. Each Roto-Float-SST contains a single pole mercury switch in a normally open or normally closed circuit configuration, which actuates or deactuates with changes in fluid level.

The mercury switch has been inserted into the #316 stainless steel, Teflon' coated housing, then encapsulated in epoxy, forming an impact and corrosion resistant unit. The cable used is a 14-3 conductor, type SO jacketed, with each conductor having 105 strands of copper for extra flexibility. Each float has a green wire as an internal ground and THIS MUST RUN TO A SUITABLE EXTERNAL GROUND, per N.E.C. The Roto-Float SST comes with a mounting clamp, which attaches to a 1" mounting pipe, (supplied by others). #316 stainless steel pipe stabilizing brackets for mounting the pipe are available and designated 'WSTB'.

#### SPECIFICATION DATA

#### Cable

105°C., SO type, 14-3 105 strand. Oil and water resistant.

#### Float Housing

#316 stainless steel. 5" diameter, grounded. Teflon," coated.

#### **Potting Material**

Moisture resistant epoxy.

#### **Electrical Data**

Contact rating: 20A., 120 VAC

10A., 230 VAC

Specify normally open or normally closed.

#### ORDERING INFORMATION

Specify mounting style P, cable length (20, 30, and 40 feet are in stock), circuit configuration, (NO for normally open, NC for normally closed). Add the suffix '-SST' to indicate stainless steel, Teflon® coated.

Model P20NO-SST Model P30NO-SST Model P40NO-SST

## mini-float

#### **DESCRIPTION**

Mini-floats are pilot duty devices designed for small diameter sumps and places where space is a determining factor in the selection of a level control device. Mini-floats control the function of motor load devices, such as contactors, motor starters, and power relays, to automatically cycle a pump or pumps. They can also be used for alarm signaling devices. Two Mini-Floats are needed for a one-pump operation; three for a two-pump operation.

#### **SPECIFICATIONS**

Cable	18-2 SJO W/A	Housing	Polypropylene
Clamp	Adjustable 1 "-4" (Onl	y on Type P models)	
Temperature Bating	60° C		

#### **MODELS**

Mini-Floats are available in a combination of mounting styles, cable lengths, and circuit configurations. Mounting styles are shown at right: pipe mounted (Type P), and suspended (Type S). 10, 15, and 25-foot cable lengths are standard, but other lengths can be special ordered. Electrical configurations must be specified; normally open, (NO), for pump out applications and normally closed, (NC), for pump in applications.



Type P-M

Priced from \$26.50

Type S-M Priced from \$27.50



**EXAMPLE:** 

Р	M	10	NO
Mounting	Mini-	Cable	Electrical
Style	Float	Length	Configuration
ELECTRICAL	CABLE	SUSPENDED TYPE 'S'	PIPE MOUNTED TYPE 'P'
CONFIGURATION	LENGTH	MODEL NO.	MODEL NO.
	10	SM10NO	PM10NO
NORMALLY	15	S M 15 NO	P M 15 NO
OPEN	20	SM20NO	PM20NO
	25	SM25NO	PM25NO
	30	SM30NO	PM30NO
	10	SM10NC	PM10NC
NORMALLY	15	S M 15 NC	P M 15 NC
CLOSED	20 25	S M 20 NC SM25NC	P M 20 NC PM25NC
	30	SM30NC	PM30NC




1-800-237-8274

## eco-flogt Model G

#### **Features**

- Mercury Free
- Variety of Mounting Styles
- Variety of Circuit Configurations
- Installation Easy
- Differential In One Float
- Replaces Diaphragm and Mercury Switches



Priced from \$27.50

#### Description

The Eco-float is a mercury-free float switch for controlling liquid levels in a variety of applications. A snap-action switch is activated by a steel ball rolling back and forth within a switching tube in a plastic float housing. There is a minimum differential between "on" and "off" of approximately 3.5 inches. Greater differentials can be achieved when the pipe mounted or externally weighted mounting styles are used. Various lengths of cable and circuit configurations are available and in stock.

#### **Applications**

The Eco-Float can be used in a variety of liquid level monitoring applications including sumps, sewage ejectors, septic tanks, vaults, lift stations, and tanks. Eco-Floats are ruggedly constructed of corrosion resistant materials, enabling them to be used in a variety of different liquids. Some applications are subject to additional requirements described in the National Electric Code.

Sp	е	cifications

**External Weight** 

Temp. Limit

Clamp

Cable	18-2 or 18-3 SJO W/A, 60 C.,
	41 x 34 stranding dia
	29(18-2); .31(18-3)
Float Housing	Polypropylene Dim: 3.OD x 4.25
Electrical Ratings	7A. @ 115 VAC; 3.5A@ 230 VAC

7A. @ 115 VAC; 3.5A @ 230 VAC Polypropylene, (Model GP) Lead, 300 series stainless steel (Model GSE)

140° F

#### **Ordering Information**

Specify:	
Model	G
Mounting Sytle	SE (external weight)
• ,	SI (internal weight)
	P (pipe mounted)

Cable Length 10, 15, 20, 30, 40, 50 Custom lengths available

Circuit NO (normally open)
Configuration NC (normally closed)
NONC (normally open/

normally closed)

Example

GSI 20NO - Eco-Float, suspended internal wt. 20', normally open contacts.

## solo-float

#### **FEATURES**

- Reliability
- Adjustable Pumping Range
- Manual Operation
- Non-mercury Element
- Converts Nonautomatic Pumps To Automatic
- Replaces Diaphragm Pressure Switches
- Easy Installation
- In Stock, Low Cost



Priced from \$28.00

#### **DESCRIPTION**

The new Solo-Float" is a direct acting float switch for controlling 11/2 HP and smaller pump motors. The new Solo-Float has been completely redesigned and uses a metal ball rolling back and forth in a tube to actuate a reliable, snap-action switch. An adjustable, plastic clamp with stainless steel hose clamp is provided for attaching the Solo-Float at the appropriate level on the pump discharge pipe. By varying the tether length, a pumping range of 8" - 14" can be achieved. The Solo-Float is available with a piggyback plug in either a 115 volt or 230 volt configuration. It is also available blunt cut, without a plug, for wiring to an Anchor Scientific JX junction box.

#### **APPLICATIONS**

Example

D

Model

Type

D

The Solo-Float can be used in a variety of liquid level applications, including sumps, sewage ejectors, septic

115

Plug

Style

115

230

-(Blunt)

tanks, vaults and tanks. The corrosion resistance of the materials used in its construction also make the Solo-Float a good choice for many corrosive applications.

Cable

Length

10

15

20

30

Standard Models

NO

Circuit

Config.

NO

NC

SPECIFICATIONS

Clamp

Cable	16-2, SJO W/A, 60° C. Dia32
	65 Strands x #34

Float Housing Polypropylene. Dim 5.0" x 3.0" D.

Blue - Normally Open Red - Normally Closed Polyethylene Pipe/Cable Clamp, Stainless Steel Hose Clamp, Range: 3/4" - 3"

Electrical Rating 1/2 HP @ 115V, Single Phase 11/2 HP @ 230V, Single Phase

UL 508 Ind. Con. Eq.

#### **ORDERING INFORMATION**

Three variables must be specified when ordering SoloFloats: 1.) Cable Length 2.) Circuit configuration. 3.) Plug Voltage. Cable lengths are available in 5 foot increments from 10' to 30". Consult factory for longer lengths. The circuit configuration is either 'NO', normally open, (pump down); or 'NC', normally closed, (pump up). The plug voltage also must be specified: '115' for 115 volt or '230' for 230 volt applications.






# **CURTIS** Liquid Level Controls, Assemblies & Accessories

#### Models LCS/LHS

Two sensitivity ranges for detection up to 3,000,000 ohms

#### **FEATURES**

- Low cost Model LCS for Standard Applications up to 100,000 ohms
- High-Sensitivity Model LHS for Special Applications from 100,000 to
- Solid-State Amplifier with Potentiometer for Signal Sensitivity Adjustment
- Positive ON/OFF Operation Eliminates Relay Chatter
- Circuit Limits Short Circuit Probe Current to 10MA/24VAC
- Holding Circuit for Differential Levels, or Manual Reset
- Pre-Wired Auxiliary Contactor Available for Handling Heavy Loads and Motor Ratings Exceeding Capacity of Plug-In Relay



#### **SPECIFICATIONS**

Model \$ Each Input Supply LCS-10/LHS-1 \$86.00 120VAC, 50/60 Hz Input Supply: LCS-20/LHS-2 \$86.00 240VAC, 50/60 Hz LCS-30 \$86.00 24VAC, 50/60 Hz

Maximum Allowable Supply Voltage Variation: ± 10%

Maximum Power Consumption: 3 Watts

Detectable Range: Up to 100,000 ohms (LCS); Up to

3,000,000 ohms (LHS)

Adjustable Range: 1,000 to 100,000 ohms (LCS); 1,000 to

3,000,000 ohms (LHS)

Operating Point Differential: 3% (Typical)

Signal or Probe Voltage: 24VAC

Maximum Signal or Probe Current: 10MA

Short Circuit Probe Current: 10MA

Control Relay: Plug-in type with dust cover

Probe Contacts: Internally Connected for Holding Circuit Load Contacts: LCS – SPDT, 1/4 HP, 10 amp Non-inductive, 120VAC 1/3 HP at 240 VAC LHS - SPDT, 1/6 HP, 10 amp

Non-inductive, 120VAC 1/3 HP at 240VAC

Auxiliary Contactor: DPST-NO-DB, rated 1 HP at 120VAC, 2

HP at 240VAC

Ambient Operating Temperature: +32° F to +140° F Standard Termination: Barrier-type terminal blocks accepting wire up to No. 12AWG. Auxiliary contactor has combination

screw/double .250" quick-connects Mounting Style: Flange

#### P Series

Probes for almost any pressure/temperature requirement Five basic probe types and 14 model variations provide design versatility matched to your specific application. Choose from single, dual or multi-probe designs in PVC or nylon fittings. All probes feature 316 stainless steel electrodes with standard lengths ranging up to six feet, in one-foot increments. Pressure/temperature limits range as high as 2500 lbs./700° F. Covered probes are offered for applications subject to unusually adverse environments or stringent safety codes.





#### Model EP

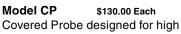
#### \$55.00 Each

Economy probe designed for budget systems. Available in NPT sizes 3/4" (Single probe), 1" (Dual probe), 1-1/2" (Triple probe) with Nylon Hex fittings.



#### \$45.00 Each

Simple probe designed with adjustable probe length feature. Must be used with conductive container only. Available in probe size diameters of 1/8", 3/16" or 1/4" (i.e. SP125, SP187, SP250).



humidity environments. Probe headers are splash-proof and moisture-tight. Available in NPT fitting sizes 1-1/2" for dual probe systems and 2" for triple or

quadruple probe systems.



#### Models HTPP - HTPGP \$45.00 Each

High temperature, high pressure 3/8" NPT probe designed to withstand hydrostatic pressures to 2500 psi and temperatures to 700° F. Standard Model HTPP does not contain added threaded stud for common ground connection, when required specify HTPGP Model. Constructed from 18-8 non-magnetic stainless steel with alumina insulation.





# products





New! FS-480 Stainless Steel Switch with Large 1/2" or 3/4" Ports for Low Pressure Drop







#### SWITCHES

#### **Electro-Optic Type**

Industry's largest selection of electro-optic liquid level sensors is right here at Gems. So compact, we call them the "anyspace" sensors. Solid state-switching ensures dependability over long service life.



#### Typical Applications

- medical laboratory food and beverage systems
- machine tools = pharmaceuticals = petrochemicals
- leak detection hydraulic reservoirs

#### **SWITCHES**

#### **Conductance Type**

The Silver Bullet™ liquid level sensor is the modern solution for nightmare fluid monitoring applications. Handles pressures to 2500 PSI and temperatures to 257°F! Features a solid state, compact uni-body design with integral electronic switching.

#### Typical Applications

- coolant level monitoring in radiators & expansion reservoirs
- waste water level monitoring leak detection

#### **SWITCHES**

#### Float Types

Available in a vast range of sizes, mountings and materials, Gems offers the broadest selection of float-type level switches anywhere. Using a proven reed switch design, float type switches deliver long, trouble-free service with precise repeatability. They are available in both single point and multi-point configurations. Multi-point switches monitor up to six levels with a single unit; lengths from a few inches to 10 feet.

#### Materials for All Fluids

- Buna N = stainless steel = brass = PVC = CPVC = polysulfone polypropylene = PVDF = Ryton® = Teflon®/PTFE = nylon
- top or bottom mounting single point




#### **SWITCHES**

## **High Purity Types**

Gems PureSense<sup>™</sup> sensors are designed for ultra-pure fluid applications. PTFE and PVDF resist build-up of foreign material and sticky media. These high-purity level sensors come in single, multi-point,



- steam boilers - water level monitoring in oil separators



side

mounting

multi-point

semiconductor processing equipment pure chemical delivery systems

wafer cleaning and etching systems

compact, OEM transmitters



#### LEVEL SENSORS

#### SWITCHES/TRANSMITTERS

#### **Ultrasonic Types**

Gems ultrasonic switches are ideal for applications requiring solid-state level measurement such as those with ultrapure, dirty, coating, scaling or corrosive-type liquids. Available in single point, multi-point up to four actuation levels or continuous measurement to 40 feet. Made of polypropylene, PVDF, PFA.

#### **Typical Liquids**

- acids cooking oil wastewater slurries
- RO water = paints = lacquers = brine solutions = ink CE



#### **SWITCHES**

#### Warrick® Conductivity

These single- or multi-point sensors have no moving parts. Stainless steel electrodes can be cut to desired length. Team with Gems conductivity controls to provide alarm, pump-up or pump-down control in electrically conductive



#### **TRANSMITTERS**

#### Receivers

Your sensors know what's going on, but you're still in the dark without one of Gems receivers. Each receiver features all the calibration adjustments needed to complete a continuous level indication system.



#### TRANSMITTERS

#### Float Types

Standard lengths offer measurement from a few inches to 18 feet. Choose from a variety of materials for mountings, stems and floats that includes PVC, polypropylene, PVDF, stainless steel, brass and Buna N. Signal conditioning provides outputs of 4-20 mA, 0-5 VDC and 0-12 VDC.

> standard size transmitters

#### **Typical Applications**

- utilities beverage industry medical pharmaceuticals
- food processing HVAC semiconductor OHV

#### INDICATORS

# DIPTAPE™ and DRUMTAPE™

Pop the cap, pull the tab-and up comes the tape to tell you exactly how much liquid remains in the tank or drum. Ideal for hazardous areas, DIPTAPE and DRUMTAPE indicators are non-electric. plus liquids and vapors remain sealed from the atmosphere. DIPTAPE indicators are designed for tanks; DRUMTAPE indicators fit 30 or 55 gallon storage drums.






#### VISUAL LEVEL INDICATORS

#### SureSite®


The more durable—and safer—alternative to breakable





sight glasses. SureSite visual level indicators feature stainless steel, alloy or engineered plastic housings: they mount externally to top or sides of tanks to provide easy-to-read, continuous level gauging. Magnetic flags flip to change color as an internal float moves with the liquid surface. Optional switches, transmitters and scales increase control capabilities.









#### **SWITCHES**

#### **Piston Type**

Highly reliable and precision calibrated for liquids or gases. Fixed setpoints range from a low 50 cc/min to 1.5 GPM; adjustable version features setting of 0.5 to 20 GPM. Special capability versions offer viscosity compensation, and high pressure handling to 1,500 PSIG. Brass, plastic or stainless steel bodies.



#### Typical Applications

laser heads - high-speed spindles - conveyors - robotics presses - regulators - distilling - water purification



#### SENSORS/INDICATORS

#### **Electronic Types**

These highly visible, paddle wheel designs offer visual indication, flow rate sensing and switching. The visual indication is combined with a choice of either pulsed DC output

0-10V DC analog or adjustable 1 Amp switched output. Available with brass, stainless steel or hydrolytically-stable polypropylene housings. Line sizes: 1/4" to 1". Adjustable settings: 0.1 to 60 GPM.



RotorFlow® sensors



#### **SWITCHES**

#### Paddle Type

Flow/No-Flow detection for pipes with 1-1/4" diameter and up. Paddles are cut to length for desired actuation setting (from 1-

cam design assures low pressure drop and does not require bellows. seals or mechanical linkages.

cut-to-length paddle switches for large pipes



#### **Typical Applications**

- compressors heat exchangers turbines engines
- chillers = regulators

#### **Typical Applications**

- semiconductor processing equipment lasers and welders
- X-ray and other high-power tubes water injection systems
- chemical metering equipment chillers and heat exchangers

#### **SWITCHES**

#### **Shuttle Type**

For monitoring water and oil in line sizes 1/2" to 3". Accurate with 1% repeatability and low-pressure drop. Plastic, bronze or stainless steel housings. Fixed settings from 0.5 to 100 GPM;





#### SOLID STATE

#### **Intrinsically Safe Relays and Controls**

Render any non-voltage-producing sensor, switch or conductivity electrode intrinsically safe with these relays and barriers from Gems. They amplify sensor load-handling capabilities in a wide range of AC and DC control switching applications. They are designed for easy installation in standard circuit boxes in non-hazardous areas. The amount of energy they send to sensors and switches within hazardous areas is insufficient to cause ignition of a specific hazardous atmospheric mixture in its most ignitible concentration.

In addition to safety, they offer great economy by reducing your need for costly explosion-proof sensors, switches, controls and housings. Solidstate reliability assures consistent performance, and with a completely encapsulated construction they are impervious to dust, moisture or foreign material. Select from a broad choice of SAFE-PAK® and Warrick models



Warrick® Series 17/27/37 conductivity level control







#### **Typical Applications**

- hazardous atmospheres pumps waste treatment/sewage
- CP industry refineries fuel storage areas

#### ELECTRICAL

#### Standard and Custom Warrick® Panels

Gems Sensors manufactures both custom and standard control panels, bearing the safety mark of UL or CSA, for use in hazardous (UL 913) and nonhazardous (UL 508A) locations. We offer a complete selection of controls including electromechanical and solid-state relays, timers, alternators, motor starters, transformers, alarms, indicator lights and more.



single- and multi-function control panels



RA-431 alarm panel



Model 2800 moisture detector



DMS-470/570 Series

#### Typical Applications

submersible pumps - oil/water separator controls

12/11

high or low alarms - leak detection

#### SOLID STATE

# Non-Intrinsically Safe Relays and Conductivity Level Controls

These relays boost your sensor's load handling ability in non-hazardous locations with the reliability and advantages inherent in solid-state controls. Available with plug-in bases, open board or threaded terminals.



#### **Typical Applications**

single-level service - differential service - point level - alarms valve control - pump control - low-water cutoff

#### ELECTROMECHANICAL

#### Warrick® Series 1 Controls

Offering two- or three-pole output contacts with 16 amp rating, these versatile controls can be configured for single-level service, differential control, low water cutoff (with

manual reset or lockout capability) control and many other functions



#### **Typical Applications**

- on/off control pump control boiler level control
- boiler LLCO general purpose





# +GF+ SIGNET Signet 2551 Magmeter Flow Sensor



#### **Description**

The Signet 2551 Magmeter is an insertion style magnetic flow sensor that features no moving parts. The patented\* sensor design is available in corrosion-resistant materials to provide long-term reliability with minimal maintenance costs. Material options include PP with stainless steel, PVDF with stainless steel, PVDF with Hastelloy-C, or PVDF with Titanium. Utilizing the comprehensive line of Signet installation fittings, sensor alignment and insertion depth is automatic. These versatile, simple-to-install sensors deliver accurate flow measurement over a wide dynamic range in pipe sizes ranging from DN15 to DN300 (0.5 to 12 inches), satisfying the requirements of many diverse applications.

Signet 2551 Magmeters offer many output options of frequency/digital ( $S^3L$ ), 4 to 20 mA or relays which are available on both the blind and display versions. The frequency or digital ( $S^3L$ ) sensor output can

be used with Signet's extensive line of flow instruments while the 4 to 20mA output can be used for a direct input to PLCs, chart recorders, etc. Both the 4 to 20 mA output and digital (S³L) sensor interface is available for long distance signal transmission of up to 1,000 ft. An additional benefit is the empty pipe detection which features a zero flow output when the sensors are not completely wetted. Also, the frequency output is bi-directional while the 4 to 20mA output can be set for unior bi-directional flow using the display or the RS232 set-up tool which connects to PCs for programming capabilities.

In addition the display version of the 2551 Magmeter is available with relays and features permanent and resettable total values which can be seen on the display. Also, the display contains multi-languages with English, Spanish, German, French, Italian and Portuguese menu options.

12/13

#### **Features**

- Patented Magmeter technology
- No moving parts
- Bi-directional flow
- Empty pipe detection
- Installs into pipe sizes DN 15 to DN 300 (0.5 to 12 in.)
- Flow rate range 0.05 to 10 m/s (0.15 to 33 ft/s)
- Accurate measurement even in dirty liquids
- Blind 4 to 20 mA, digital/frequency, relay output
- No pressure drop
- Corrosion resistant materials; PP or PVDF with SS, Hastelloy C, or Titanium
- Multi-language display menu available

#### **Applications**

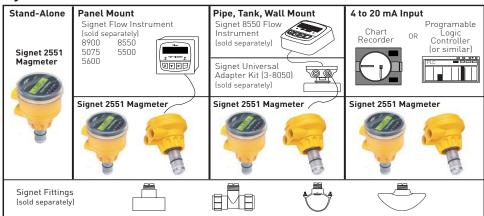
- · Chemical Processing
- Demineralization Regeneration
- Water and Waste Water Monitoring
- Metal Recovery and Landfill Leachate
- Commercial Pools,
   Spas, and Aquariums
- · HVAC
- Irrigation
- · Scrubber Control
- Neutralization S vstems
- Industrial Water Distribution





\* U.S. Patent No: 7,055,396 B1

#### System Overview



# **Metal Magmeter Flow Sensor**

# NEW! Signet 2552 Metal Magmeter Flow Sensor



#### Description

The Signet 2552 Magmeter Flow Sensor is a heavy duty, high performance sensor in an adjustable-insertion configuration that can be used with a ball valve for hot-tap installations. This insertion style flow sensor has no moving parts and is constructed of corrosion-resistant materials to provide long-term reliability with minimal maintenance costs.

The 2552 is versatile and simple-to-install, delivering reliable flow measurement over a wide dynamic range in pipe sizes ranging from DN40 to DN1200 (1.5 to 48 inches). Signet 2552 Magmeters offer a variety of output options compatible with Signet

flow instrumentation that feature a frequency or digital (S3L) output. The blind transmitter (4 to 20 mA output) or digital sensor interface is available for long distance signal transmission.

The empty pipe detection features a zero flow output when the electrodes are not completely wetted. The frequency output is bi-directional while the 4 to 20 mA output can be set for uni- or bi-directional flow. The 4 to 20mA output is factory spanned and can be changed using the PC compatible accessory set-up tool.

- Patented\* Magmeter technology
- Easy to remove and re-install during maintenance
- Hot-tap version for installation and service without system shutdown
- NPT or ISO threads
- Optional detachable waterproof cable
- Three output choices: frequency, digital (S3L), or 4 to 20 mA
- Bi-directional flow
- No moving sensor parts
- Adjustable insertion for large pipe sizes up to DN 1200 (48 in.)
- Empty pipe detection
- Flow rate range 0.05 to 10 m/s (0.15 to 33 ft/s)
- Measurement in dirty and high solids content liquids

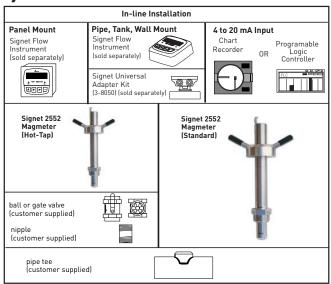
#### **Applications**

- Municipal Water Distribution
- Water Inlets to **Process Plants**
- Surface, Ground, and Ocean Water
- Chemical Processing
- Water and Wastewater Monitoring
- Industrial Water Distribution

CE

\*U.S. Patent No.: 7.055.396 BI

#### System Overview



1-800-237-8274





# \_\_\_\_ DryLoc® pH/ORP Sensor Electronics and Preamplifiers

# Signet 2750 and 2760 DryLoc® pH/ORP Sensor Electronics and Preamplifiers



#### Description

The Signet 2750 and 2760 pH/ORP Sensor Electronics and Preamplifiers, featuring DryLoc® connectors, provide a variety of functions to suit various requirements.

The 2760 is a preamplifier that allows any DryLoc® pH/ORP electrode to work with most Signet instruments. It is also sold as a simple connector for use with other manufacturers' instruments that do not require a preamplified signal.

The 2750 comes with the same pre-amplified signal as the 2760, but features two different outputs: a two-wire 4 to 20 mA loop output, or a digital (S³L) output which allows for longer cable lengths and is compatible with the Signet 8900 Multi-

Parameter Controller. The 2750 devices self-configure for pH or ORP operation via automatic recognition of the electrode type. The optional EasyCal feature allows simple push-button calibration and includes an LED indicator for visual feedback.

The DryLoc® electrode connector found on both models quickly forms a robust assembly for submersible and in-line installations. NEMA 4X junction enclosures are integral parts of the 2750 in-line version and are also available as accessories for both Models 2750 (submersible version) and 2760.

#### CE

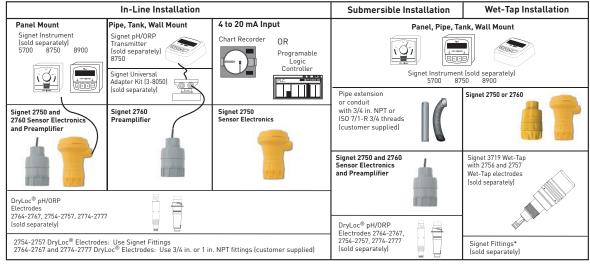
#### **Features**

- In-line integral mount and submersible installation versions
- Automatic temperature compensation
- Auto configuration for pH or ORP operation
- Optional EasyCal calibration aid with automatic buffer recognition
- Junction boxes for convenient wiring
- Compatible with 3719 pH/ORP Wet-Tap

#### Application

- Water/Wastewater Treatment
- Neutralization Systems
- Scrubber Control
- Effluent Monitoring
- Surface Finishing
- Flocculent Coagulation
- Heavy Metal Removal and Recovery
- Toxics Destruction
- Sanitization Systems
- Pool & Spa Control
- Aquatic Animal Life Support Systems

#### System Overview



# pH and ORP Electrodes

#### Signet 2754-2757 pH and ORP Electrodes



Description

The Signet 2754-2757 pH and ORP Electrodes feature a unique foul-proof DryLoc® connector with gold-plated contacts designed specifically for use with the Signet 2750 and 2760 Sensor Electronics and preamplifiers. These dependable and highly responsive electrodes feature a large reference chamber volume and intelligent positioning of internal elements that combine to extend the service life. The electrodes are offered with either flat or bulb sensing elements. The flat versions allow sediment and particles to sweep past the measurement surface, minimizing the risks of abrasion, breakage and coating. The bulb versions can be used for general purpose applications and are also offered with a glass or plastic body for use with the 3719 Wet-Tap assembly.

The choice of a PT-1000 or  $3K\Omega$  temperature sensor allows compatibility with all Signet pH/ORP instruments.

The 2754-2757 electrodes are the flagship sensors of the Signet pH/ORP product line. They are all-purpose sensors ideal for a wide range of universal applications.

#### **Features**

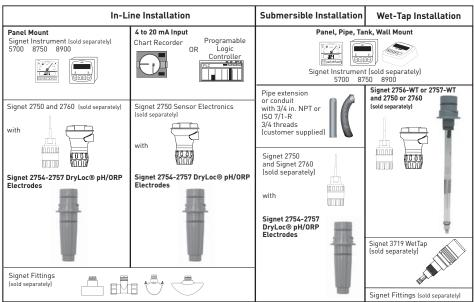
- Durable DryLoc® connector with gold plated contacts
- Self-cleaning flat versions reduce risk of glass breakage
- Large reference volume and solid polymer electrolyte
- Temperature sensor included in pH electrodes
- Wet-Tap electrodes available with glass or plastic bodies
- Wet-Tap electrodes can be mounted at any angle

#### Applications

- Water & Wastewater Treatment
- Neutralization Systems
- Effluent Monitoring
- Sanitization Systems
- Pool & Spa Control
- Aquatic Animal Life Support Systems
- Process Control
- Cooling Towers
- Boiler Protection



#### System Overview



1-800-237-8274

## Differential DryLoc® pH/ORP **Electrodes**

#### Signet 2764-2767 Differential DryLoc® pH/ORP **Electrodes**



#### Description

The Signet 2764-2767 Differential pH & ORP electrodes are built with the DryLoc® connector, a Ryton® body, and PTFE reference junction to handle even the most extreme and harshest of chemical applications.

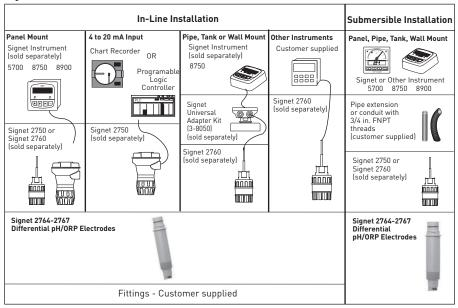
These differential electrodes use the fieldproven 3-electrode differential technique: the pH and reference electrodes are measured against a ground electrode, insuring a steady and stable signal. The key feature of the differential design is the reference electrode. The reference element is housed in a glass half-cell embedded in the reference chamber and is protected from compounds that may contain sulfides (H2S) and metals, including lead, mercury, and silver. To ensure a long service life, the reference features a refillable electrolyte chamber and a replaceable equitransferant salt bridge, both easily serviced in the field. The patented porous PTFE reference junction resists fouling, clogging and chemical attack.

The other elements of the design are the solution ground, the pH/ORP electrodes, and the temperature element. The solution ground eliminates noisy measurements by draining electrical current away from the reference electrode. The pH/ORP electrodes are designed with a flat or bulb measurement surface, and a temperature device that is positioned at the tip of the measurement surface, making the temperature response of less than 1 minute. Various temperature devices offered include  $3K\Omega$ ,  $300\Omega$ , or PT-1000 RTD. The electrodes are used with the Signet 2750 Sensor Electronics, which provides a blind 4 to 20 mA output or using the digital (S<sup>3</sup>L) output may be used to connect to the Signet 8900 instrument. The electrodes can also be used with the Model 2760 preamplifier to connect to the Signet 5700, 8750, or other suppliers' instruments.

#### **Features**

- Differential design for stable measurements in the most aggressive applications
- Long service life even in severe or difficult chemical applications
- Water-tight DryLoc® connector with foulproof gold contacts
- Porous PTFE reference junction
- Rebuildable reference electrode
- Solution ground
- Temperature sensor (Hq)
- Easy sensor replacement using DryLoc® electrode connector
- Quick temperature response
- Compatible with all Signet instruments and other suppliers' pH/ORP instruments

#### System Overview



#### **Applications**

- Water and Waste Water Treatment
- Coagulation and **Flocculation**
- Plant Effluent
- Plating Baths
- Scrubbers
- Textile Dye Process
- Harsh Chemical **Applications**
- Heavy metal Removal and Recovery
- Toxics Destruction
- Surface Finishing

 $C \in$ 

# Threaded DryLoc® pH/ORP **Electrode**

#### Signet 2774-2777 Threaded DryLoc® pH/ORP Electrode

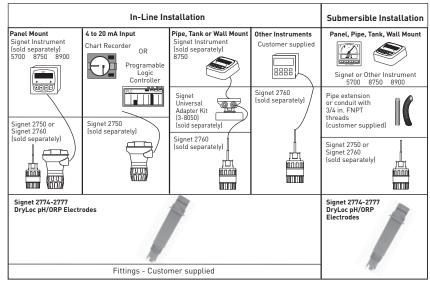


#### Description

The Signet 2774 - 2777 pH and ORP Electrodes feature a unique foulproof DryLoc® connector with goldplated contacts designed specifically for use with the Signet 2750 and 2760 preamplifiers, sensor electronics, and connectors. These dependable and highly responsive electrodes feature a PTFE double reference junction and a large reference chamber that combine to extend the servicelife. Embedded positioning of the temperature element in the pH/ORP sensing tip allows the temperature

response to be quick and accurate. The electrodes are offered with either flat or bulb style sensing elements. The flat versions allow sediment and particles to sweep past the measurement surface, minimizing risks of abrasion, breakage and coating. The bulb versions can be used for general-purpose applications. Due to the specially designed chambers which keep electrolyte in place, all versions can be installed at any angle, even inverted.

#### System Overview



1-800-237-8274

#### **Features**

- Durable DryLoc® connector with gold plated contacts
- Special design allows for installation at any angle, even inverted
- Quick temperature response
- Easy sensor replacement using DryLoc® electrode connector
- High temperature versions available
- Mounts into standard 3/4 inch threads
- Compatible with all Signet pH/ORP instruments


#### Applications

- Water Treatment & Water Quality Monitoring
- Demineralizer, Regeneration & Rinse
- Cooling Tower and **Boiler Protection**
- Aquatic Animal Life Support Systems
- Pool and Spa Control
- Neutralization Systems

CE

## **Conductivity/Resistivity Electrodes**

#### Signet 2819-2823 Conductivity/Resistivity **Electrodes**



#### Description

Signet 2819-2823 Conductivity/Resistivity Electrodes are designed to provide versatile installation and accurate sensing across a very broad dynamic range. These electrodes are built with a controlled surface finish to ensure accuracy and repeatability. The standard electrode is constructed 316SS or Titanium, but there are other materials availabe for maximum chemical compatibility. Reversible threads or sanitary flanges allow for maximum

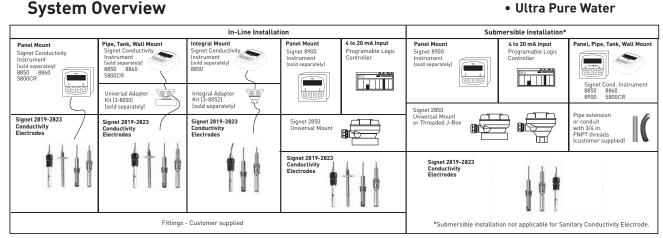
installation versatility. Sanitary flange versions are available with an optional NIST Traceability Certificate to meet USP requirements. Coupled with Signet patented measuring circuitry, a three decade measurement range is achieved without the need for troublesome electrode platinization. A platinum RTD (PT-1000) located within the electrode allows optimal temperature sensing.

#### **Features**

- · Standard process connections
  - 3//" NPT Polypro
  - Tri-clamp 1 -11/2", 2"
- Opt. 1/2" NPT 316 SS
- 316 SS or Titanium standard electrode
- Alternative electrode materials available
  - Hastelloy-C
  - Monel
- In-line or submersible mounting
- NIST traceable certified cells ±1% meet **USP** requirements

#### Application


- Pure Water Treatment
  - Reverse Osmosis
- Deionization
- Distillation
- Boiler Condensate
- Semiconductor Water **Production**
- Rinse Water Monitoring and Control
- Chemical Concentrations
- Cleaner and Degreaser Concentrations
- TDS (Total Dissolved Solids)
- Salinity
- USP Purified Water
- WFI Water Production
- Ultra Pure Water





# **Conductivity Electrodes**

#### Signet 2839-2842 Conductivity Electrodes



#### Description

The Signet 2839-2842 Conductivity/Resistivity Electrodes are available in four cell constants from 0.01 to 10.0 cm<sup>-1</sup>, and are suitable for a wide variety of applications from high purity water quality monitoring to weak acids and bases. 316SS electrode surface finishes are controlled in a precision bead blasting operation to ensure measurement accuracy and

repeatability. The PEEK™ insulator and process connections are injection over-molded to minimize variance between electrodes. Double threaded connections in either 3/4 in. NPT or ISO 7/1-R 3/4 enable quick and easy installation in submersible or in-line configurations. Transmitter integral mounting kit and junction boxes are available as accessories.

CE

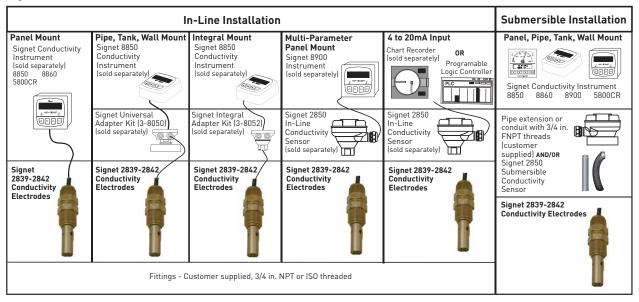
#### Features

- Dual-threaded
- Compact electrode length for easy in-line installation in small pipe sizes
- Triple orifice flowthrough design reduces clogging and bubble entrapment
- 316SS electrodes with injection molded PEEKTM process connections and insula-
- Cell constants may be traceable to NIST and certified to within ±1% of value - meets **USP** requirements

#### Applications

- Water Treatment & **Water Quality Monitoring**
- Reverse Osmosis
- Deionization
- Cooling tower and **Boiler Protection**
- Distillation
- Desalination
- Demineralizer
- Semiconductor
- Aguatic Animal Life Support Systems

#### System Overview



# +GF+ SIGNET \_\_\_\_Conductivity/Resistivity Sensor **Electronics and Integral Systems**

## Signet 2850 Conductivity/Resistivity Sensor **Electronics and Integral Systems**



#### Description

The Signet 2850 Conductivity/Resistivity Sensor Electronics are available in various configurations for maximum installation flexibility. The universal mount version is for pipe, wall, or tank mounting and enables single or dual (digital versions only) inputs using any standard Signet conductivity / resistivity sensor. The threaded j-box version can be used with these same Signet sensors for submersible sensor mounting. It is also available as a combined integral system configuration for in-line mounting and includes a conductivity electrode in a choice of 0.01, 0.1, 1.0, or 10.0  $\,\mathrm{cm^{-1}}$ cell constants. The 2850 is ideal for applications with a conductivity range of 0.055 to 200,000 µS or a resistivity range of 18.2 M $\Omega$  to 10 k $\Omega$ .

All 2850 units are available with a choice of two outputs, digital (S3L) or 4 to 20 mA. The digital

(S<sup>3</sup>L) output version allows for up to six sensor inputs directly into the Signet 8900 Multi- Parameter Controller. The two-wire 4 to 20 mA output is available with eight 4 to 20 mA output ranges for each electrode cell constant. Additionally, each range can be inverted and are field selectable by the

All 2850 units are built with NEMA 4X/IP 65 enclosures which allow wiring connections with long cable runs of up to 1,000 feet (305 m). EasyCal is a standard feature that automatically recognizes conductivity test solution values for simple field calibration. A calibration tool is available for validation of the sensor electronics according to USP requirements.

#### **Features**

- Integral mount systems for quick and easy installation
- Compact design for maximum installation flexibility
- Digital (S<sup>3</sup>L) interface or two-wire 4 to 20 mA output
- EasyCal with automatic test solution recognition
- Dual channel unit available for low cost installation with Signet 8900 Multi-Parameter Controller
- For use with ALL Signet conductivity electrodes

#### Applications


- Water Treatment & Water Quality **Monitoring**
- Reverse Osmosis
- Deionization
- · Demineralizer, Regeneration & Rinse
- Scrubber, Cooling tower and Boiler Protection
- Aquatic Animal Life Support Systems



#### System Overview

Panel Mount Signet 8900 Instrument (sold separately)  Signet 2850 Conductivity System  4 to 20 mA Input Programable Logic Controller  Signet 2850 Universal Mount Or Threaded J-Box	
Conductivity System Universal Mount Universal Mount	
	7
Signet 2819-2823 or 2839-2842 Conductivity Electrode (sold separately)	

# Flow Wet-Tap Valve

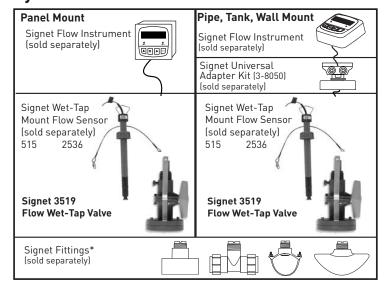


#### Description

The Signet 3519 Flow Wet-Tap Valve serves as a unique interface between the installation fitting and the wet-tap style Signet 515 or 2536 Rotor-X flow sensor. It provides a fast method of removing the sensor from the pipe under specified operating pressures. The PVC & stainless steel design of the Wet-Tap makes it resistant to corrosion and chemical attack by acids, alkalies, salt, and a number of other harsh chemicals.

The Signet 3519 Wet-Tap Valve mounts directly onto standard Signet installation fittings. The 3519 Wet-Tap consists of a flange and support plate that threads onto the pipe fitting insert, and a PVC ball valve through which an extended length sensor is inserted into the pipe.

#### System Overview



#### **Features**

- Allows sensor removal without process shutdown
- Pressure release valve for safe sensor removal
- Dual safety lanyards
- Rugged corrosionresistant PVC construction and stainless steel hardware
- Compatible with Signet 515 or 2536 Rotor-X Wet-Tap Flow Sensors
- Eliminates Process **Downtime**

#### **Applications**

- Filtration Systems
- Chemical Production
- Pump Protection
- Scrubbers
- Water Distribution
- Effluent Totalization
- Process Cooling Loops

#### Signet 3719 pH/ORP Wet-Tap Assembly

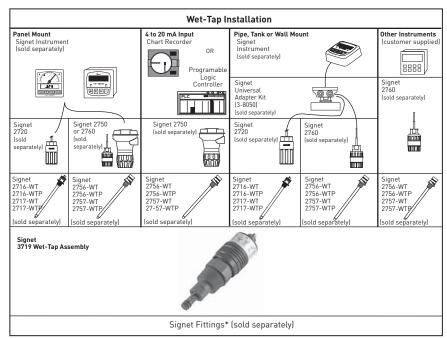


#### **Description**

The Signet 3719 pH/ORP Wet-Tap allows installation and removal of pH or ORP electrodes, even under process pressure, without the need for process shutdown during routine electrode maintenance and calibration. Automatic process isolation is achieved during electrode retraction with a double O-ring seal on a

unique and compact retraction assembly; no separate valve is required. A patented cam-activated automatic locking mechanism, SafeLoc™, and the short stroke design help to assure operator safety. The wet-tap unit can be mounted at any angle and can be used with the Signet DryLoc® and Twist-Lock Wet-Tap electrodes.

#### System Overview



#### **Features**

- Electrode removal without process shutdown
- Space saving 45mm (1.75 in.) shortstroke design
- Sealed pneumatic dampening for smooth and safe operation
- SafeLoc™: Camactivated automatic locking mechanism
- Protects electrode sensing surface from breakage
- Suitable for mounting in any orienta-
- Process threaded connection NPT or IS0
- Low profile clampon saddle fittings for convenient installation in ASTM pipe sizes 2.5 to 12 in.

#### **Applications**

- Aquatic Animal Life Support Systems
- Recreational Water **Monitoring**
- Water & Wastewater Treatment
- Effluent Monitoring
- Neutralization Systems
- Sanitization Systems

#### **Flow Transmitters**

#### Signet 8550 Flow Transmitters



#### **Features**

- 2 or 4 wire power
- Available with single or dual input/output
- 4 to 20 mA Scaleable outputs
- Permanent & resettable totalizers
- Relay options available
- NEMA 4X enclosure with self-healing window
- Output simulation for complete system testina

#### Description

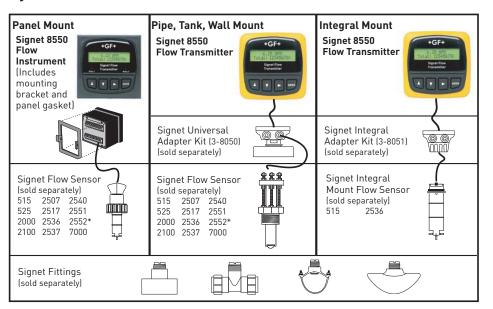
Signet 8550 Flow Transmitters are advanced instruments that convert the signal from all Signet flow sensors into a 4 to 20 mA signal for long distance transmission. Configuration flexibility is maximized with single or dual input/output, two optional relays for process control, two packaging

options for integral/pipe mount or panel installation, and scalability for virtually any flow range or engineering unit. State-of-the-art electronic design ensures long-term reliability, signal stability, and simple user setup and operation.

#### Applications

- Flow control and monitoring
- Filtration or softener regeneration
- Effluent totalization
- Pump protection
- Feed pump pulsing
- Ratio control
- Water distribution
- Leak detection

#### System Overview










#### Signet 8750 pH/ORP Transmitters

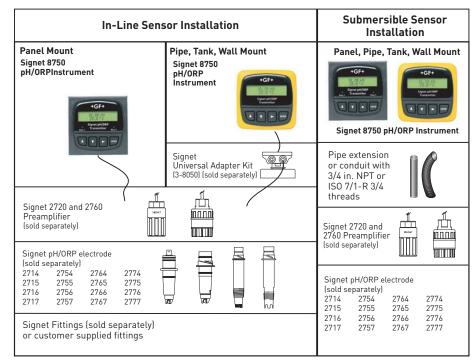


#### **Description**

The Signet 8750 pH/ORP Transmitter is designed for broad application and ease of setup and use. The unit autoconfigures for either pH or ORP use when connected to Signet pH or ORP electrodes. Multiple mounting options allow for installation best suited to your particular application.

The EasyCal menu features automatic buffer recognition for mistake-proof pH or ORP electrode calibrations. Intuitive software and the four button keypad arrangement make it easy to access important information such as pH or ORP, mV input, temperature, calibration, relay set-up menus and more.

#### System Overview



#### **Features**

- Automatic temperature compensation
- Temperature display in °C or °F
- Hold and simulate **functions**
- Relay options available
- Output scalability
- Optional Dual output
- NEMA 4X/IP65 enclosure with selfhealing window
- EasyCal option available

#### Applications

- Neutralization **Systems**
- Heavy Metals Recovery
- Plating Control
- Scrubber Control
- Pool and Spa Control
- Environmental Study
- Water Treatment
- Water Quality Monitoring
- Waste Treatment
- Disinfection





# **Conductivity Transmitters**

#### Signet 8850 Conductivity Transmitters

#### Member of the ProcessPro® Family of Transmitters



Panel Mount



Pipe, Tank, Wall and Integral Mount

#### **Description**

The Signet 8850 Conductivity Transmitter is designed for multiple installation capabilities, simple setup and easy operation, thus satisfying a broad range of application requirements.

Full microprocessor based electronics allow for a wide operating range and long term signal stability in three different instrument versions: the 8850-1 for a traditional two-wire current loop, the 8850-2 features current loop plus two dry contact

relays, or the 8850-3 with two-wire current loop, one sensor input signal and two current loop outputs. The 8850 is offered with a NEMA 4X/IP65 front panel with a self-healing window in a convenient 1/4 DIN package for easy mounting. The 8850 can be configured via a simple menu system.

In addition to programmable outputs and relays, the unit can also be set up to measure raw conductivity values, hence meeting USP requirements.

#### **Features**

- Meets USP requirements for raw conductivity measurements
- Display choices of  $\mu S$ , mS, K $\Omega$ , M $\Omega$ , PPM (TDS)
- Simulate function
- Programmable temperature compensation
- Relay and open collector options
- Dual output option allows temperature and process signal transmission
- NEMA 4X/IP65 enclosure with selfhealing window
- Compatible with ALL Signet conductivity electrodes

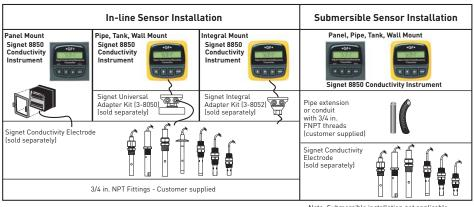
#### Application

- RO/DI System Control
- Rinse Tank Control
- Cooling Tower, Scrubber or Blowdown Control
- Environmental Study (TDS)
- Desalination Monitor
- Water Quality Monitoring
- Leak Detection
- Chemical Concentration





#### System Overview



Note: Submersible installation not applicable

## **Two-Channel Conductivity** Controller

#### Signet 8860 Two-Channel Conductivity Controller

#### Member of the ProcessPro® Family of Instruments



#### Description

The Signet 8860 Two-Channel Conductivity Controller is packed with a set of features and capabilities ideal for the real needs of water treatment applications. It accommodates two separate and independent input sources and can be powered with AC or 24VDC. The 8860 programs via a simple and intuitive menu system. The unit can also be programmed to measure a raw conductivity value by turning off the temperature compensation mode, hence meeting USP requirements.

To control the process, the 8860 is equipped with four dry contact relays and three 4 to 20mA output loops. Calculated measurement include Difference, Ratio or % Rejection. Two of the relays may be converted into open collector outputs with the flip of a switch. Operating modes for the relays and open collector outputs are high, or low alarm, pulse, or special USP alarm mode. The 8860 is offered with a NEMA 4X/IP65 front panel with a self-healing window in a 1/4 DIN package for easy panel installation.

- Meets USP requirements for measuring raw conductivity, USP alarm mode
- Dual sensor input
- AC or DC powered
- Display and/or control: μS, mS, PPM or PPB (TDS),  $k\Omega$ ,  $M\Omega$ , % rejection, difference. ratio, °C or °F
- Three fully scaleable 4 to 20 mÅ outputs
- Two open collector outputs
- Four programmable relays
- Time delay relay function
- Proportional pulse control capability
- Compatible with ALL Signet conductivity electrodes
- Programmable temperature compensation
- NEMA 4X/IP65

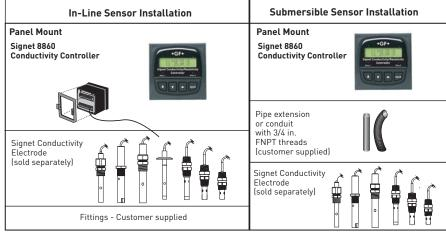
#### Application

- RO/DI System Control
- Demineralizer Regeneration and Rinse
- · Scrubber, Cooling Tower & Boiler **Protection**
- Chemical Concentration
- Rinse Tank Water Quality
- Desalination
- Leak Detection
- Aquatic Animal Life Support Systems
- Aquaculture
- Environmental Studies





#### System Overview



Note: Submersible installation not applicable for Sanitary Conductivity Electrode.

12/27

## **Point Level Monitors**





# KA, KAX

# (Patent Pending)



# ROTARY PADDLE

# ▼ Industry-First Magnetic Sensing

Featuring a Twist On/Off Cover Unique Housing Design

Microcontroller-Based Reliability "True" Fail-Safe Design

Material Sense and Fault Outputs

Local Status Indicating Light on ▼ CSA<sub>US/C</sub> Approvals Most Models

Compatible with Most Granular. Pelletized and Powder/Bulk

Applications

Critical Applications Where Fail-For Products Ranging from Safe Operation is Required 5 lb/ft3 to Over 100 lb/ft3

Ideal on Vessels with Changing Contents

Aggregate, Mining, Pre-Mix Ingredients and Many More Feed/Grain, Plastics, Wood, Sand/Gravel, Concrete/

# rueCap® MK-2/MK-2e

# VIBRATORY

Superior Single-Probe Design Local Status Indicating Light for Solids (VibraRod)

Advanced Microcontroller (MK-2)

Superior 0.5pF Sensitivity

RF Capacitance

External Vibration (VibraFor High Frequency Ignores Screw-On Cover

Push-Button Calibration (MK-2)

Automatic Temperature Compensation (MK-2)

Build-Up Immunity

Remote Electronics Version

Multiple Probe Variations

Screw-On Cover

Remote Calibration (MK-2)

Plastic or Metallic Housing Variety of Outputs/Probe

Intrinsically Safe and Dust Cable-Probe (**VibraRo**d) Lengths

Explosion-Proof Models Available

Ignition-Proof Versions

Lightweight Solids Down to Liquids Minimum SG of 0.7 3.1 lb/ft³ (**VibraR**od)

Excellent Performance in Solids

Over 15 lb/ff<sup>3</sup>

Solids. Slurries and Liquids

Sticky, Conductive or Corrosive

Low or High Level

Composition Changes Occur Ideal in Applications Where

Ideal for Vessels with Changing

Materials

Temperatures

and Many Liquids (VibraFork Plastics, Packing Materials, Cement, Cereal, Chemicals



G, GX, GX-SS

VibraRod"/VibraFork

# DIAPHRAGM TYPE

Economical, Reliable, Durable Multiple Diaphragm Materials Operation

Low-Profile Mounting Minimizes Adjustable Sensitivity Protrusion into Vesse Available

Dust-Ignition Proof Models Over-Pressure Protection

Free-Flowing Solids

15 - 60 lb/ft Density

Ideal for Budget Constrained Ideal for Feed Industry Applications

Some Plugged Chute Applications

Abrasive Materials (Hycar Cover

Granules, Plastics, Rubber and Feed/Grain, Light Powders and Many Other Applications

# POINT LEVEL MONITORS



Industry Leading Motor Shut-Off

Economical, Versatile Point Level Bin Monitor

Simple Electro-Mechanical

Rugged, Cast Aluminum Operation

Dependable Design Reduces Component Wear Construction

UL, CSA, CENELEC, SAA

Approved

Compatible with Most Granular. Pelletized and Powder/Bulk

For Products Ranging from 5 lb/ft<sup>3</sup> to Over 100 lb/ft<sup>3</sup> Applications

Low-Tech Controls Are Preferred Applications Where Low-Cost,

Ideal on Vessels with Changing

Feed/Grain, Plastics, Wood, Aggregate, Mining, Pre-Mix Sand/Gravel, Concrete/ Contents

ngredients and Many More

High Temperature and High Applications Needing FDA Vibration Applications

Chemicals, Feed/Grain, Coal/Fly Ash, Cement, Food, Plastics and More Compatibility



OPERATING ( PRINCIPLE

-04F-058

**BIN AERATION** 

DEVICES

MONITOR

**EMISSION** 

# **Point Level Monitors Bin Aerators**

# **SOLIDS FLOW MONITORS CONTINUOUS LEVEL MONITORS**































# SiloPatrol®

**BulkSonics®** 

ULTRASONIC

**OPERATING** PRINCIPLE

PRODUCT

# ABLE-BASED SMART SENSOF

Robust Design

Industry Leading Narrow Beam

Reliable, Repeatable, Non-

Contact Field-Proven

Virtually Maintenance-Free Smart Sensor Technology

Multi-Functional HMI

PC-Based Server/Client Inventory Management

Excellent Performance in Dusty

iquid Applications

echnology for Bulk Solid and

femperature Variations, or Dust

Ambient Light, Pressure,

Unaffected by Humidity,

Excellent Sensitivity

Accessories

Wireless Sensor

Software for Optimization in Difficult Solids Applications

ransmitters or Sensor/

Applications

Controller Systems

Compatible with Many Dry and

Continuous Level Monitoring of

Materials in Silos, Tanks and

iquid Materials in Tanks and Silos

Multiple Plumb-Bob Designs Multi-User Access Available /endor Managed Inventory

Jnaffected by Airborne Dust or

-iquids and Many More

# AIR PAD/EVASSER/FLO-PAD **BIN AERATION**

Eliminate Bridging, Ratholing, Arching, and Clinging Loosen, Separate, and Aerate

Proven Triboelectric Technology

Non-Intrusive, Non-Contact

Adjustable Sensitivity

TRIBOELECTRIC

**DustAlarm®** 

SFD-2 & SFI

SFI

MICROWAVE

Keep Materials Moving During Solid Materials

Multiple Probe Lengths

Relay Output

Economical

Rugged Construction Adjustable Sensitivity

Simple Designs Facilitate Operate without Vibration Discharge

**Trouble-Free Operation** Multiple Configurations

Easy Setup

Quick-Disconnect Assemblies Stainless Steel Probe

Available

Maintenance Free - No Moving Relay (SFD-2) or Analog (SFI)

Parts

Output

Continuous Emission Monitoring of Dust Collectors

**Collectors and Cyclones** deal for Use in Ducts of Baghouses, Cartridge

Continuous Monitoring for Detecting Filter Failures

Feed, Plastic, Pet Food, Ores,

Limestone and Many More

Sawdust, Fly Ash, Coal

Verifies Flow for Bagging or

Batching Operations

**Dusty Applications** 

Materials Requiring Fluidization For Use with Compacting or Dislodging

Ratholing or Product Hang-Up Associated with the Cone Materials up to 100 lb/ft3 Solve Arching, Bridging, Problems Commonly

Cement, Sand, Woodchips, PVC Powder, Plastic Shavings, Lime, Flakes and Many Other Difficult to Handle Materials Section

Available

Monitor Dust Concentrations Specifically Designed to

Detects Flow Stoppage Caused

by Bridging, Plugging or

Equipment Failure

Conditions in Gravity Chutes

and Pneumatic Lines

Senses Flow/No-Flow

Chemicals, Foundries, Fly Ash Plastics, Utilities, Mining, Pulp/ Ferrous/Non-Ferrous Metals, Paper, and Many More

Applications

SFD-2





























Easy to Setup and Install

ActiveX<sup>®</sup> Controls

Output and Remote Display

Communications Interface

Displays English/Metric Units Manual/Automatic Operation

Plastics, Chemicals, Cement Sand, Powders, Aggregates, Acoustic Noise

Flour, Limestone and Many More

Applications

Cement, Plastics, Grain, Sand,

Remote Monitoring Available

Frequent Level Changes

- 2 <del>-</del> -

Ideal for Applications Requiring

to 230 ft. (contact factory)

Non-Contact Measuring with

Nominal Measuring Range up

Other Storage Vessels



DE HS





#### **TURCK: Delivering Advanced Automation Products**

As the market for automation components continues to evolve and requires smarter, smaller, more robust sensing and productivity products, TURCK is rising to meet these challenges with a complete offering of automation components. Established as the industry's leading brand in proximity sensors, the TURCK name is synonymous with high-quality, rugged sensing products. Now users can expect that same quality in an expanded offering of automation products that will help improve their processes and profits.

#### A Digital Read Out Flow Sensor for Your Flow Monitoring Applications

The rugged design and high repeatability of TURCK's Digital Read Out (DRO) flow sensor brings a new level of reliability to flow monitoring. This self-contained, fully programmable sensor allows for both flow and temperature monitoring, and features a highly visible three-digit display that can alternate between flow rate and media temperature when required.

The DRO flow monitor allows the user to program set points specific to an application, and can be programmed to perform in many different media, such as water, glycol and Galden HT110. If the fluid is a glycol/water mix, the percentage of glycol can be selected so that the monitor can adjust to each unique application without the need for factory calibration. The DRO flow monitor has an adjustable filter to smooth out a variety of erratic flow conditions, and is able to monitor changes in flow as low as 0.2 gallons per minute (GPM) or as fast as 12 GPM.

This unique flow monitor can be programmed with two different set points to reflect flow rate. It can be programmed to have one set point monitor flow and one point monitor temperature. A model with 4 set points is also available, where two points monitor flow and two points monitor temperature. And an analog current monitor is available with one set point.

The DRO flow monitor also features programmable on and off time delay functions, and allows the user to define hysteresis for both the flow and temperature set points. It is manufactured with a standard eurofast 8 M12 connector, has a pressure rating of 145 psi, and can be ordered with a number of different fluid connections; making the DRO flow monitor an economical solution for your demanding flow applications.



- Weld Tip Protection
- Transformer Cooling
- Semiconductor Chamber Cooling
- · Hot Roller Coolant





## **Flow Monitors**

#### Solid-State with No Intrusive or Moving Parts

The DRO flow monitor is an in-line device that approximates flow rate without disrupting the flow. Typical flow monitors often need to be installed by a specialist so that the monitor is precisely oriented to the direction of flow. These devices are also prone to material build up, which can affect the accuracy of the monitor.

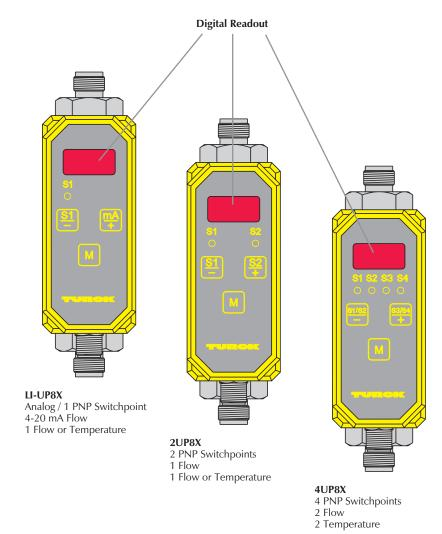
The DRO flow monitor is a solid-state device that operates on the calorimetric principle, resulting in a sensor with no moving parts that can break or become lodged in the pipeline. This technology, combined with the in-line mounting of the sensor, allows the DRO flow monitor to perform dependably in a variety of demanding applications without concern for flow restriction or expensive downtime.

#### **Product Features**

- Selectable Media Inputs
- Flow/Temperature Readout
- User Programmable Set Points
- User Programmable Keypad
- Mounts Directly Into Pipeline
- 3 Digit Highly Visible Display
- Adjustable On and Off Delay
- · Adjustable Filtering
- Low Pressure Drop
- Solid-State Device
- Stainless Steel Wetted Parts
- Password Protected Programming

#### Selectable Media

- Water
- Deionized Water
- Ethylene Glycol (0-70%)
- Galden® HT110
- Galden® HT135

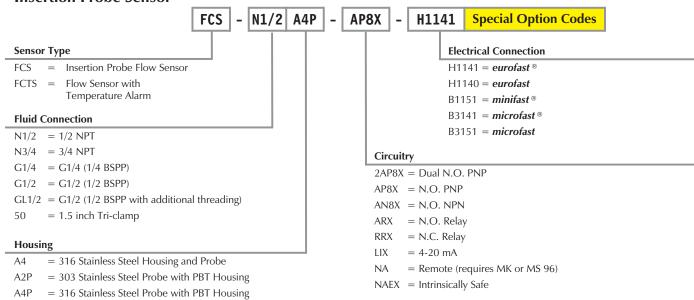




#### Flow Monitor Part Number Key

Part Number Keys are to assist in IDENTIFICATION ONLY.

#### **Insertion Probe Sensor**



#### **Special Option Codes**

= 303 Stainless Steel Probe

= Titanium w/B3 Coating

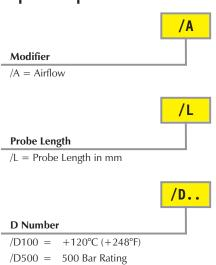
= Hastelloy B HC22 = Hastelloy C22

= Dyflor (PVDF)

AL

Τ

TN



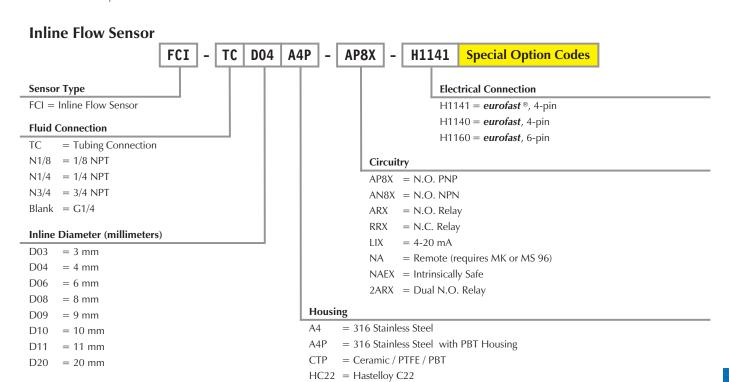
1-800-237-8274



## **Flow Monitors**

#### **Flow Monitor Part Number Key**

Part Number Keys are to assist in IDENTIFICATION ONLY.



12/33

#### **Special Option Codes**

/D.. **D** Number D038 = 3/8 in. Tubing Connection

/D201 = 3/8 in. Tubing Connection, Digital Readout, water or water/glycol mix

/D203 = 3/8 in. Tubing Connection, Digital Readout, water only

/D205 = 1/2 in. Tubing Connection, Digital Readout, water or water/glycol mix

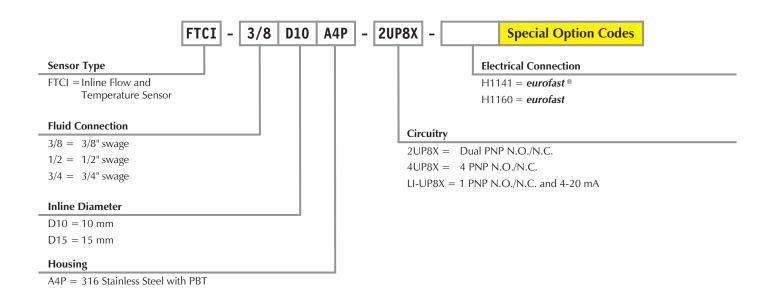
/D209 = 3/4 in. Tubing Connection, Digital Readout, water or water/glycol mix





#### **Flow Monitor Part Number Key**

Part Number Keys are to assist in IDENTIFICATION ONLY.



# **Flow Monitors**



Housing Style	Part Number	ID Number	0.2 to 4	Temperature Range Chy	Output 1:	Output 2: Or Flow
Inline Flow Monitor, Digital Readout, 3/8" Tubing Connection  1.693 [45.0]  2.795 [71.0]  3/8" SMAGE 2x  6.394 [10.0]  3.937 [100.0] 5.512 [140.0]	FTCI-3/8D10A4P-2UP8X-H1141	M6870806	0.2 to 4	+14 to +194	PNP N.O./N.C.	PNP N.O./N.C.
Inline Flow Monitor, Digital Readout, 1/2" Tubing Connection  1,893 [45.0]  2,795 [71.0]  1/2* SWAGE 2x  6,394 [10.0]  5,537 [100.0]  5,512 [140.0]	FTCI-1/2D10A4P-2UP8X-H1141	M6870807	0.2 to 5	+14 to +194	PNP N.O./N.C.	PNP N.O./N.C.
Inline Flow Monitor, Digital Readout, 3/4" Tubing Connection  1.693 [43.0]  2.795 [71.0]  984 [22.0]  3/4" SWAGE 2x  8.591 [15.0]	FTCI-3/4D15A4P-2UP8X-H1141	M6870808	1 to 12	+14 to +194	PNP N.O./N.C.	PNP N.O./N.C.

Compatible Fluids: Water, Deionized Water, Ethylene Glycol (0-70%), Galden® HT110, Galden® HT135

#### Material

Housing Wetted Parts

316 Ti Stainless Steel

O-Ring FKM



12/35





# **Flow Monitors**

Vol <sub>1886</sub>	Current Consumption	Switching	Pressure Rating	Special 18/2	0 to +60	Protecti.	Mating Condset	Viring Diag.	Wiring Diagrams
21.6-26.4 VDC	≤100	200	290	3/8" swage	0 to +60	IP 65	RK 4.4T-*	1	Diagram 1  SI LDAD  SP LDAD
21.6-26.4 VDC	≤100	200	290	1/2" swage	0 to +60	IP 65	RK 4.4T-*	1	
21.6-26.4 VDC	≤100	200	290	3/4" swage	0 to +60	IP 65	RK 4.4T-*	1	

<sup>\*</sup> Length in Meters.





#### FCS-N1/2 A4-AP8X-H1141 FCS-G1/2 A4-AP8X-H1141

- · All stainless steel housing
- DC PNP/NPN transistor output, short-circuit protected
- Flow monitor and signal processor in one compact housing
- Dynamic pressure resistance up to 870 psi
- · Simple adjustment by means of potentiometer



#### FCS-50A4-NA/D014 FCS-50A4-AP8X-H1141/D014

- Flow monitors for dairy applications in the food and beverage industry
- Dynamic pressure resistance up to 145 psi
- · 316L stainless steel housing

See Section 1 for Turck Capacitive



FCS-N1/2 A4-NA-H1141 FCS-N3/4 A4-NA-H1141 FCS-G1/4 A4-NA-H1141 FCS-GL1/2 A4-NA-H1141/D500 FCS-G1/2 TN-NA-H1141 FCS-G1/2 HC22-NA FCS-G1/4 A4-NA/D100 FCS-N1/2 A4-NA/D100 FCS-N1/2 T-NA FCS-N3/4 T-NA

- · Remote switch to be used with separate signal processor
- Dynamic pressure resistance:
  - Standard: up to 1450 psi
  - Extended: up to 7250 psi
- Temperature range:
  - Standard: 13° to 176°F
  - Extended: 32° to 212°F
- · Housing material: 316TI stainless steel



From \$446.00

#### FCS-G1/4 A4-ARX-H1140

- · All stainless steel housing
- Flow monitor and signal processor in one compact housing
- Dynamic pressure resistance up to 870 psi
- Simple adjustment by means of potentiometer
- Relay output for 60 VDC/1 A, N.O.



12/37



# Flow Monitor Signal Processors





From \$500.00



From \$203.00

#### MK96-11-R/24 VDC

- Signal processors for insertion style and in-line flow monitors
- One normally open dry contact
- 18 mm wide terminal housing
- Finger protection according to VGB 4 and VDE 0470, Part 1
- · Simple switching setpoint calibration with potentiometer
- · Six LEDs to indicate flow conditions

#### MK96-LI01

- · Signal processor for insertion and in-line style flow monitors
- · Current output from 4 to 20 mA
- 18 mm wide terminal housing
- · Finger protection according to VGB 4 and VDE 0470, Part 1
- Simple zero and span calibration with two potentiometers
- · Six LEDs to indicate output status

#### MK96-VP01 MK96-VN01

- Remote signal processor for insertionand in-line style flow monitors
- Two complementary, short-circuit protected PNP/NPN transistor outputs
- · 18 mm wide terminal housing
- Simple switch set point calibration with potentiometers
- · Six LEDs to indicate flow conditions

From \$753.00

#### MS96-11Ex-R...

- · Remote signal processor for Ex insertion-style flow monitors
- Intrinsically safe input circuit for Zone 1 [EEx ib] II C
- One SPDT relay output for flow control
- · Six LEDs for flow indication
- · Wire-break monitoring
- · Built-in switch OFF delay, from 0 to 25 seconds



#### From \$270.00

#### MS96-12R...

- Remote signal processor for use with insertion and in-line style flow monitors
- Units available for 115 VAC or 24 VDC
- · Two SPDT relay outputs for flow and temperature control
- Six LEDs for flow indication
- · Wire-break monitoring
- · Adjustable temperature control over -20° to +100°C (-4° to +212°F) range
- Built-in switch OFF delay, from 0 to 25 seconds

1-800-237-8274